

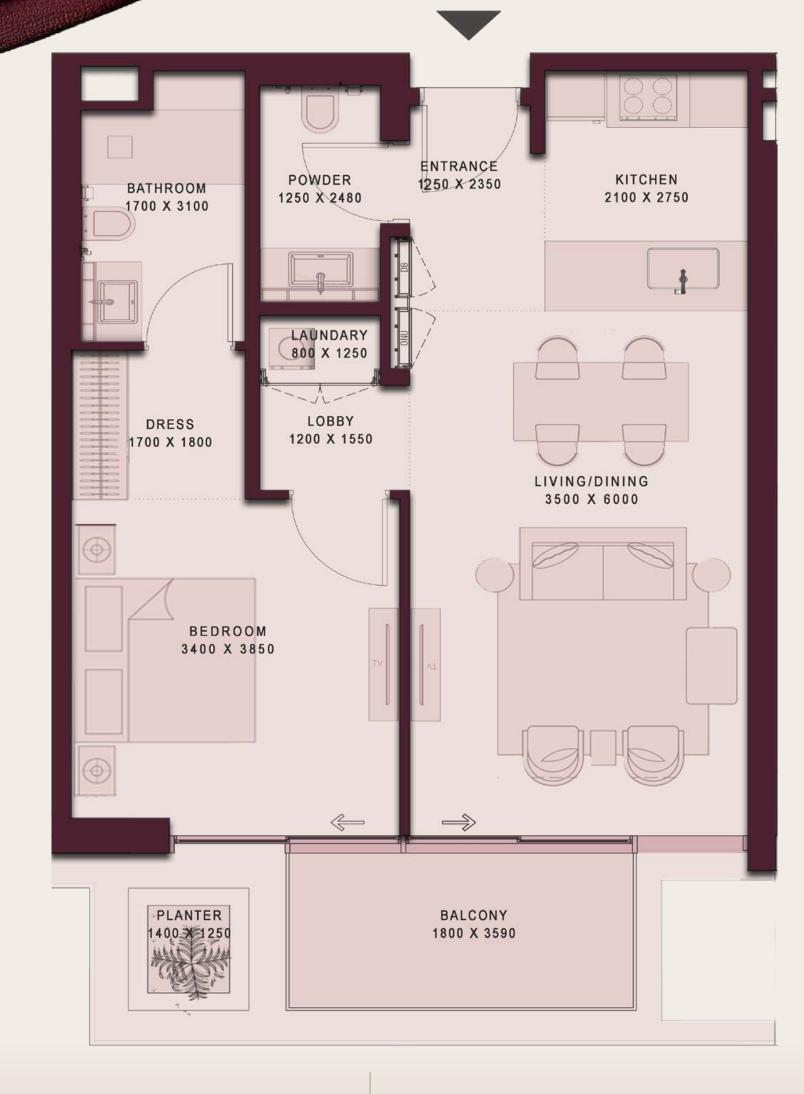






Unit No: 201 1 Bedroom

TYPE 1BD-02



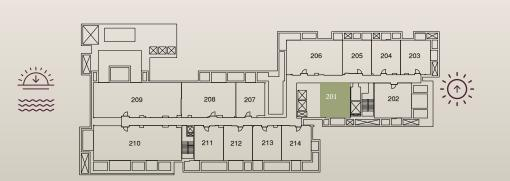




sq.m. sq.ft.

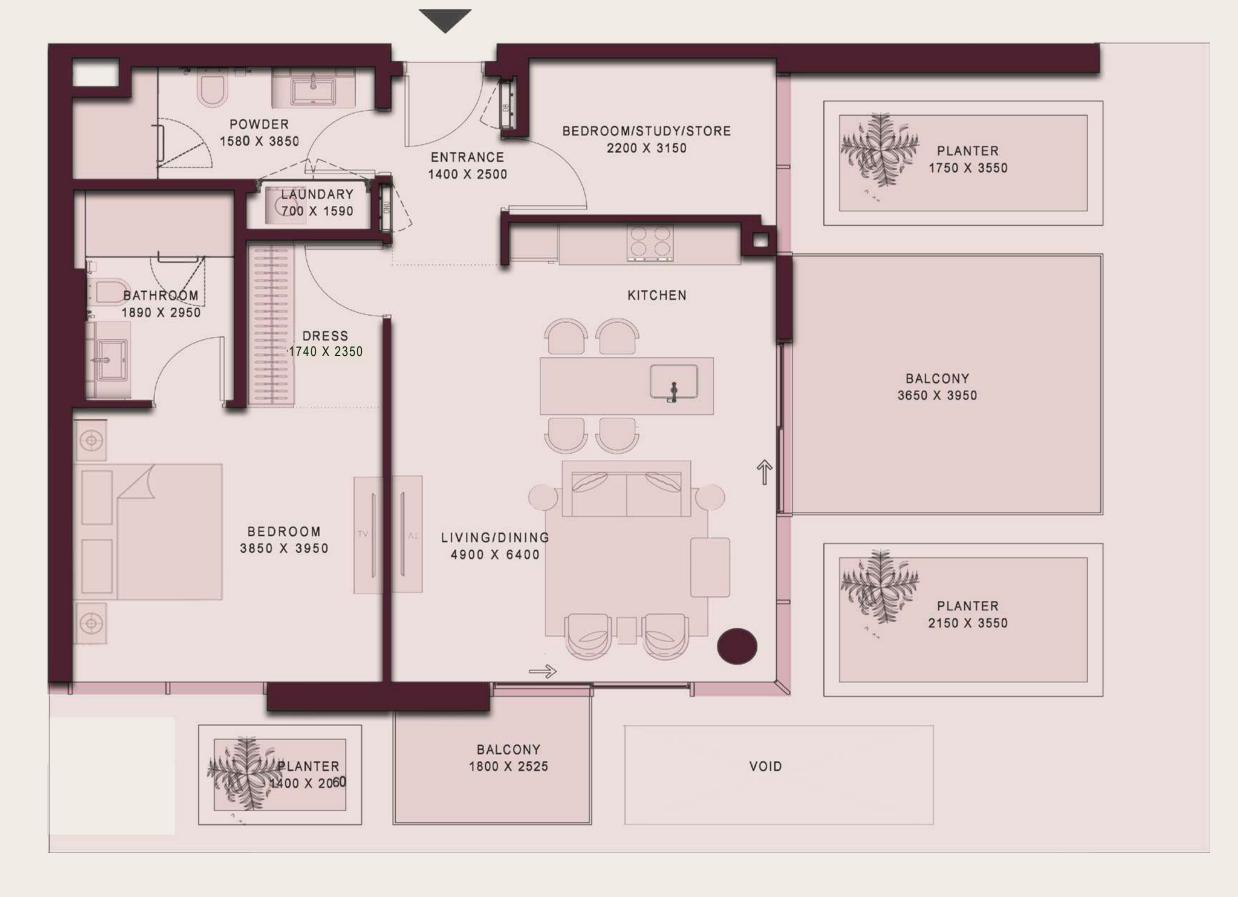
NET AREA: 63.89 688
BALCONY AREA: 6.99 75

TOTAL UNIT AREA: 70.88 763











w A E

Signature

Unit No: 202 1 Bedroom

TYPE 1BD-02

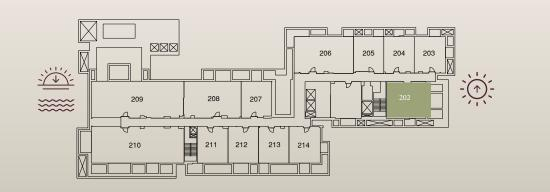
sq.m. sq.ft.

101.83

1096

 NET AREA:
 82.34
 886

 BALCONY AREA:
 19.49
 210











Unit No: 203 1 Bedroom

TYPE 1BD-02

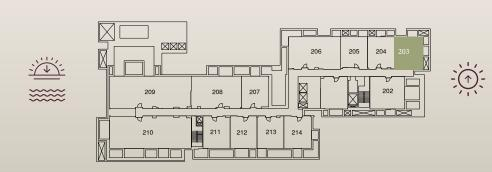
BALCONY VOID 1800 X 2585 PLANTER 1400 X 2185 BEDROOM 3400 X 3850 LIVING/DINING 3600 X 5800 BALCONY 1800 X 2650 LOBBY DRESS 1700 X 1800 1200 X 1550 LAUNDARY BATHROOM ENTRANCE 1680 X 2650 1250 X 2550 POWDER 1250 X 2280 VOID KITCHEN 2200 X 2750





sq.ft. sq.m.

NET AREA: 64.76 697 BALCONY AREA: 108 10.04 TOTAL UNIT AREA: 805 74.80



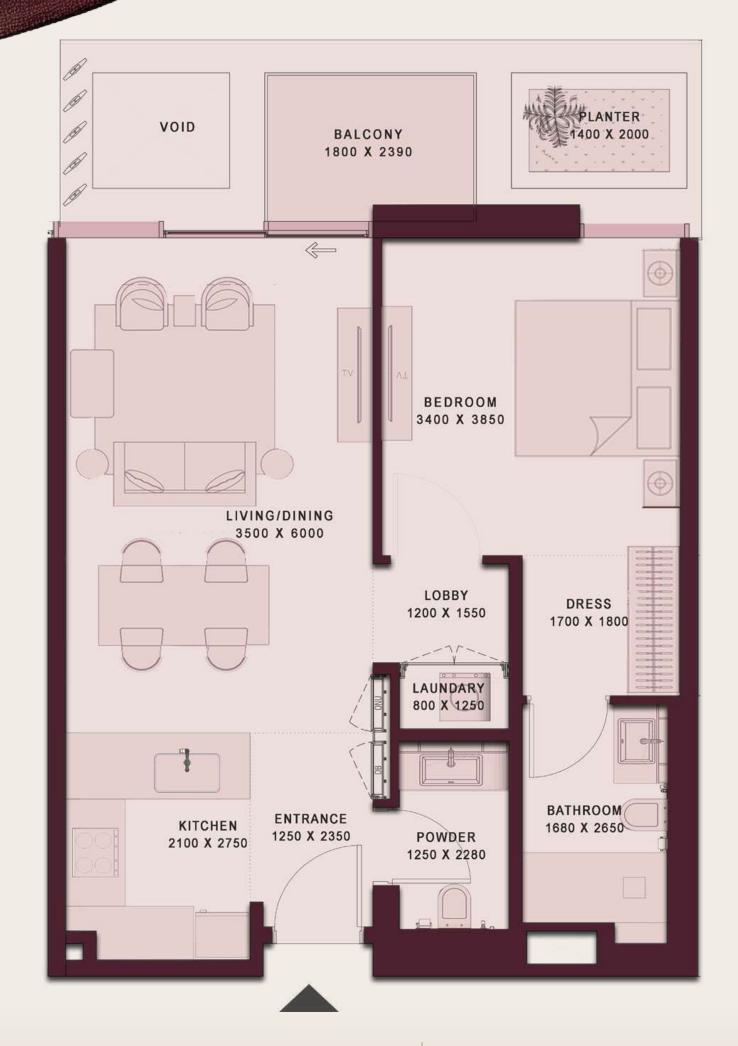








Unit No: 204
1 Bedroom
TYPE 1BD-02







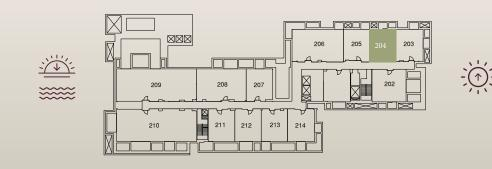
sq.m. sq.ft.

NET AREA: 63.49 683

BALCONY AREA: 4.45 48

67.94

731









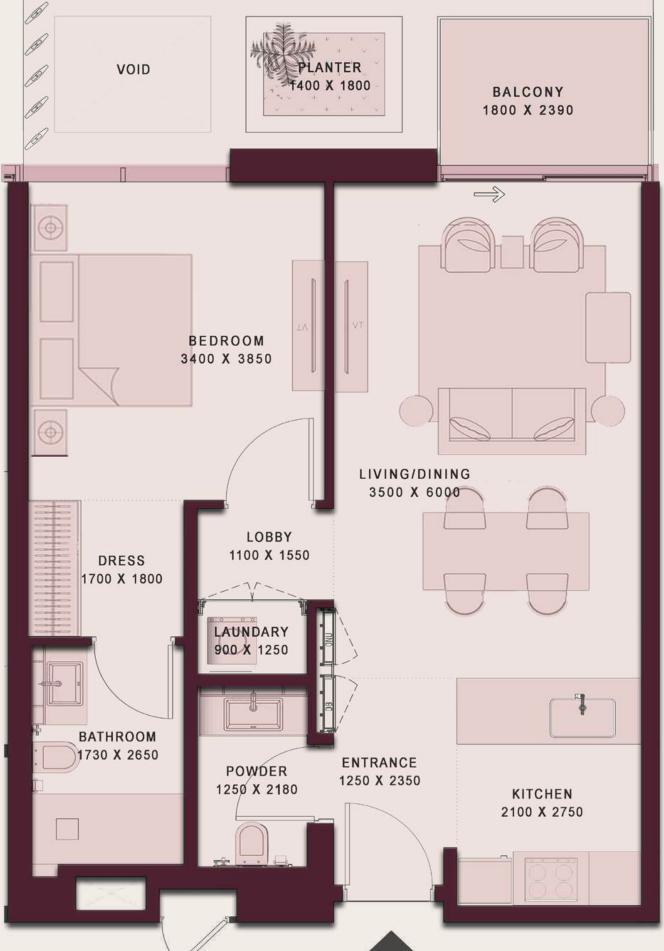


Unit No: 205 1 Bedroom

TYPE 1BD-02

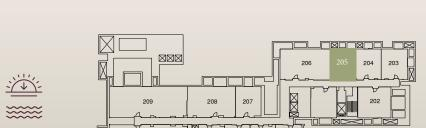
Sq.m.

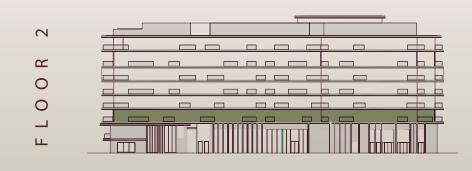
NET AREA:
BALCONY AREA:
TOTAL UNIT AREA:
67.83











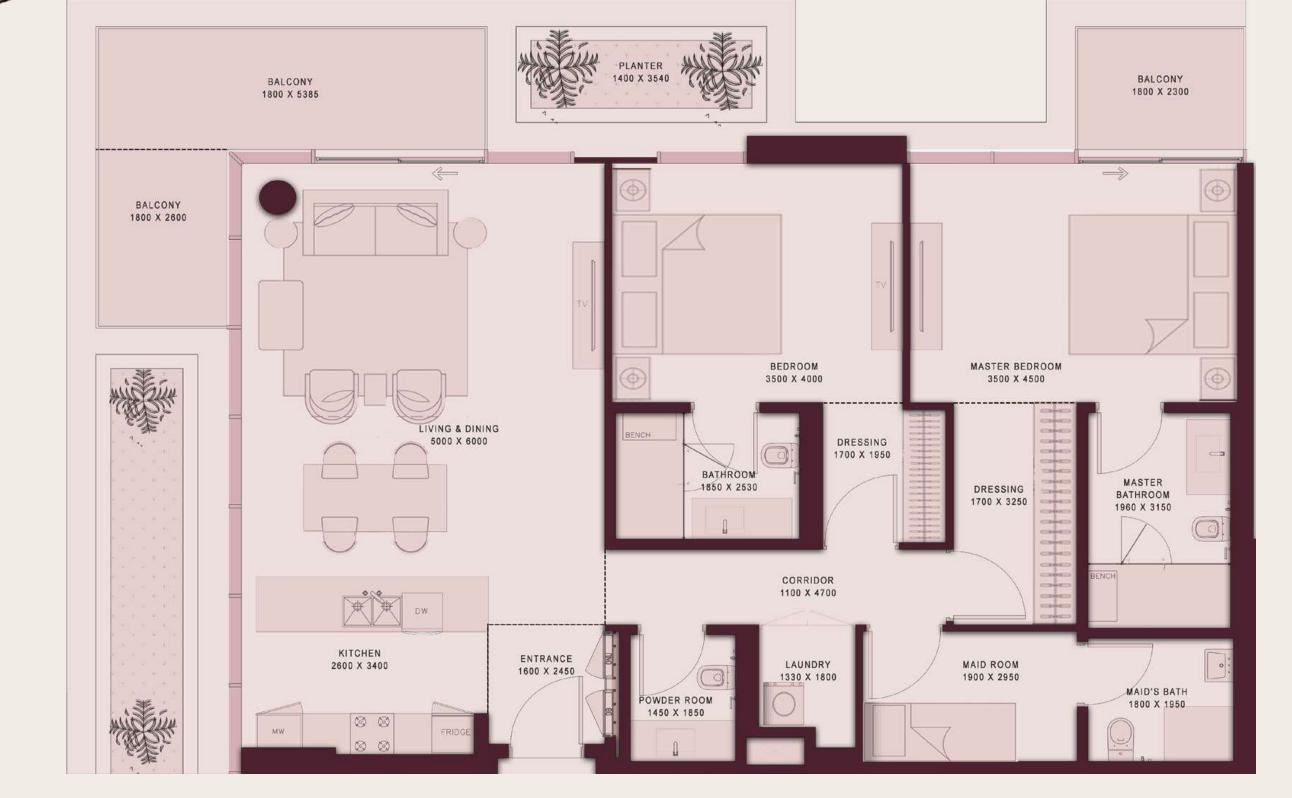
sq.ft.

680

50

730







w A E

Signature

Unit No: 206

2 Bedroom

TYPE 2BD-02

sq.m. sq.ft.

 NET AREA:
 124.25
 1337

 BALCONY AREA:
 19.11
 206

TOTAL UNIT AREA: 143.36 1543











Unit No: 207 1 Bedroom

TYPE 1BD-02







sq.m. sq.ft.

NET AREA: 63.20 680 BALCONY AREA: 6.52 70

TOTAL UNIT AREA:

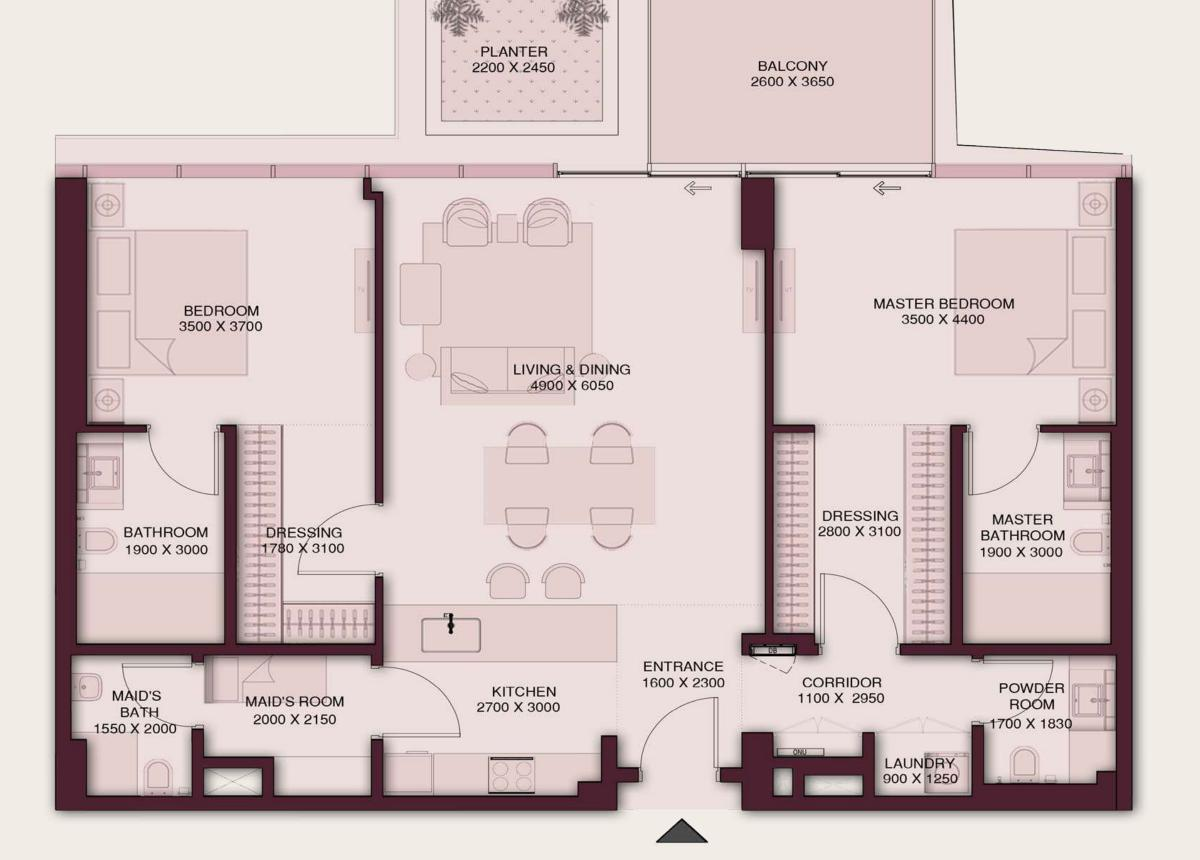
69.71 750













w A E

Signature

Unit No: 208

2 Bedroom

TYPE 2BD-02

sq.m. sq.ft.

 NET AREA:
 120.04
 1292

 BALCONY AREA:
 10.00
 108

TOTAL UNIT AREA: 130.04 1400













TYPE 3BD-02

BALCONY 4000 X 10690 PLANTER 920 X 2200 BALCONY 2680 X 4280 KITCHEN 2350 X 4150 BEDROOM2 3500 X 3900 BEDROOM 1 3500 X 3900 MASTER BEDROOM LIVING & DINING 6600 X 8550 WALK-IN PANTRY 1250 X 2350 BATHROOM 1 1980 X 2100 DRESSING ROOM 2000 X 3300





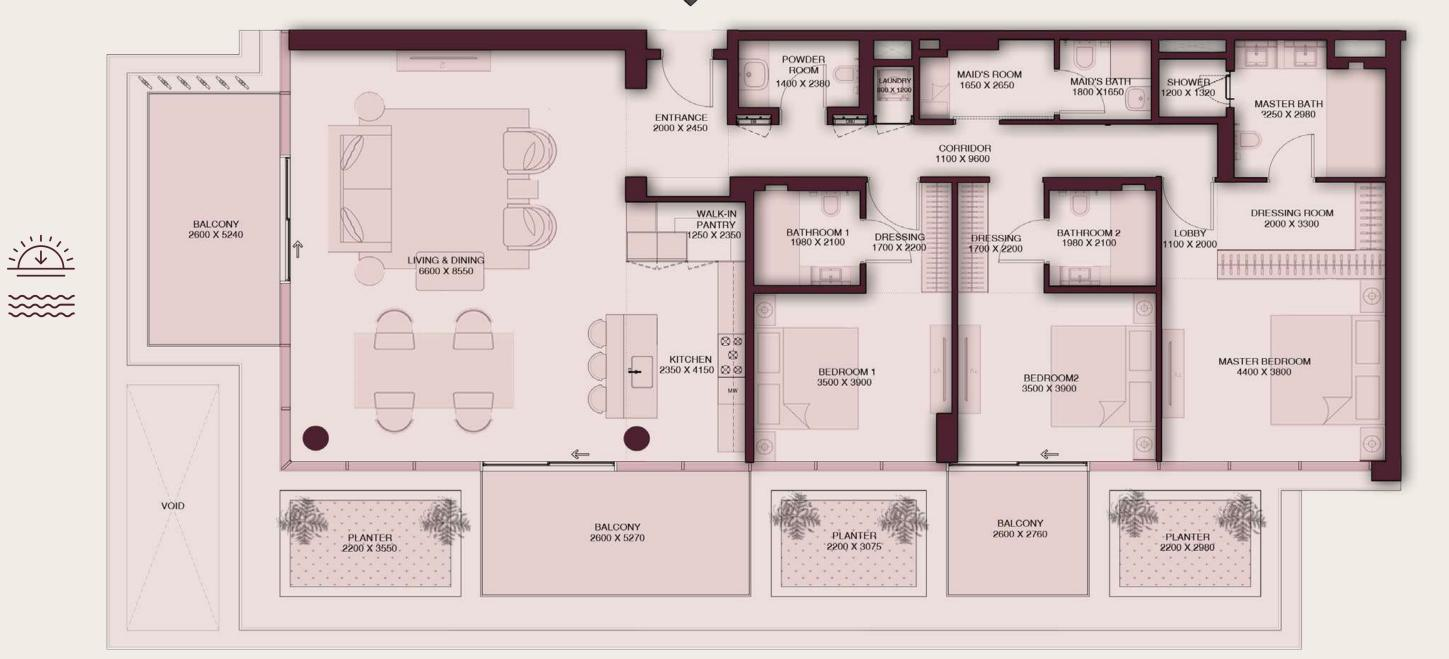
3 Bedroom

sq.ft. sq.m. NET AREA: 193.19 2080 BALCONY AREA: 89.27 961

TOTAL UNIT AREA: 3040 282.46









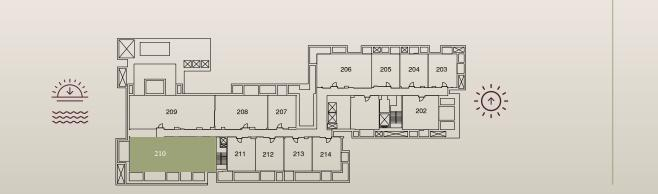
Signature

Unit No: 210

3 Bedroom


TYPE 3BD-02

sq.m.sq.ft.NET AREA:193.192079BALCONY AREA:34.86375TOTAL UNIT AREA:228.052455





w A

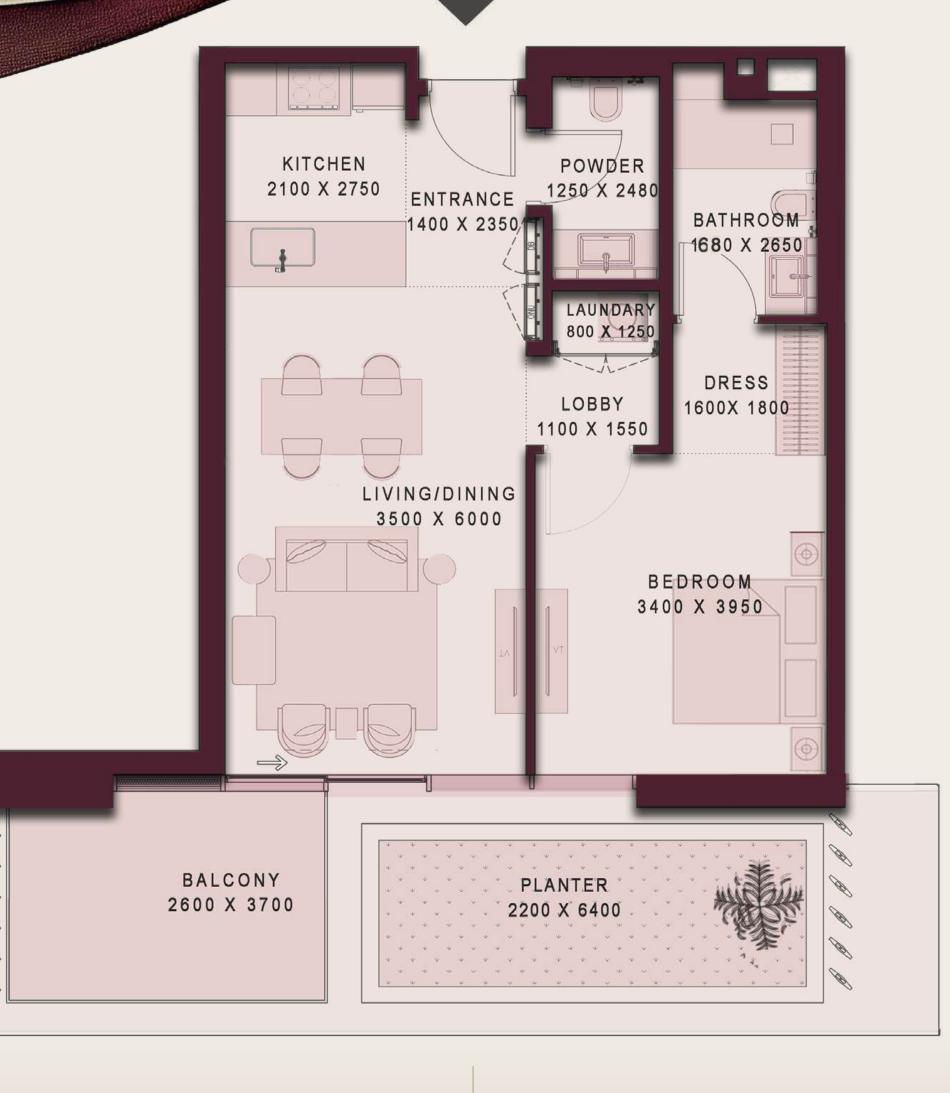






Unit No: 211
1 Bedroom

TYPE 1BD-02







sq.m. sq.ft.

 NET AREA:
 64.23
 691

 BALCONY AREA:
 10.22
 110

 TOTAL UNIT AREA:
 74.45
 801









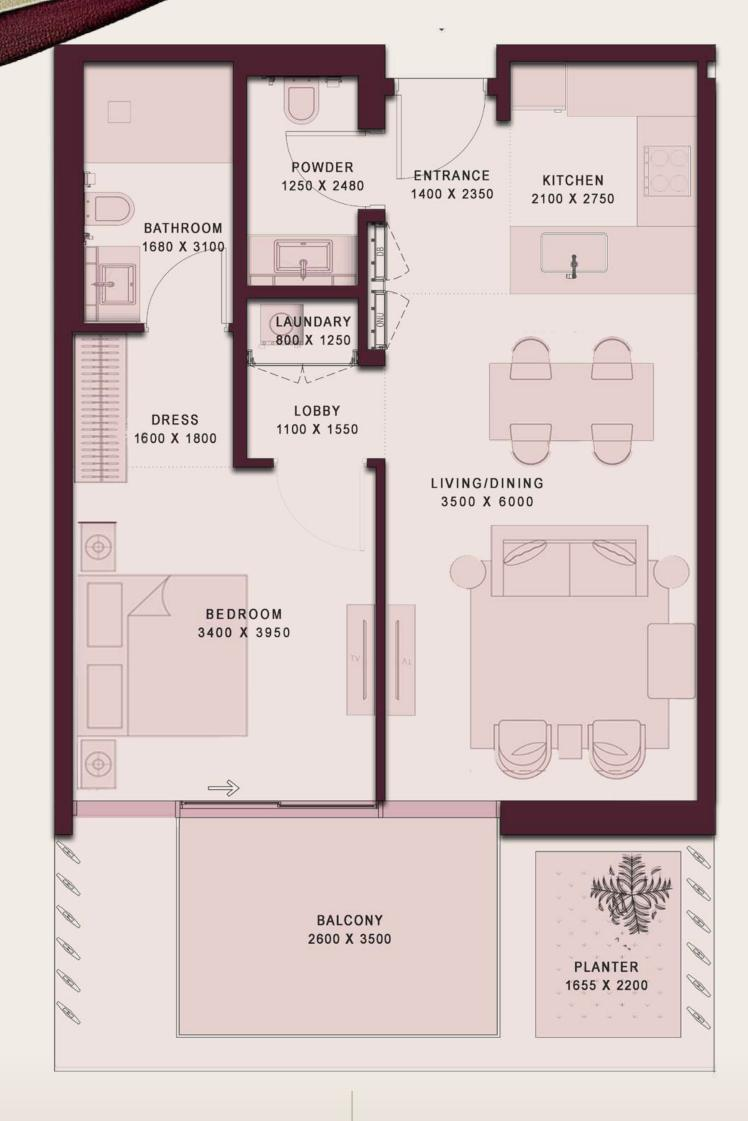






Unit No: 212 1 Bedroom

TYPE 1BD-02





sq.m. sq.ft.

796

 NET AREA:
 64.23
 691

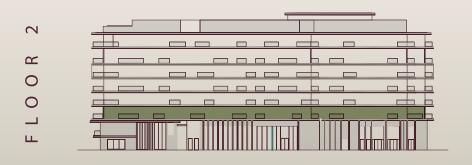
 BALCONY AREA:
 9.76
 105

73.99















Unit No: 213 1 Bedroom

TYPE 1BD-02







	sq.m.	sq.ft.
NET AREA:	63.82	687
BALCONY AREA:	6.39	69
TOTAL UNIT AREA:	70.20	756



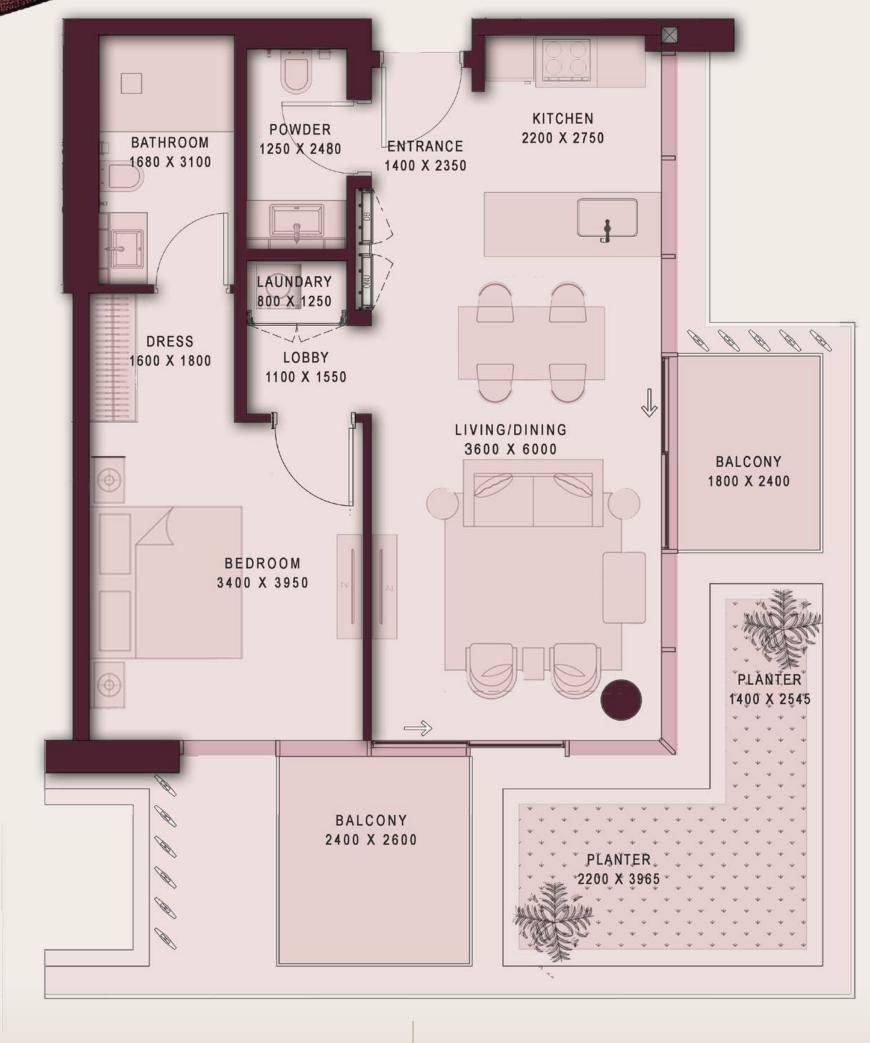






Unit No: 214 1 Bedroom

TYPE 1BD-02



w A E

sq.m. sq.ft.

 NET AREA:
 65.54
 706

 BALCONY AREA:
 11.16
 120

 TOTAL UNIT AREA:
 76.70
 826











Unit No: 301 1 Bedroom

KITCHEN 2100 X 2750 POWDER 1250 X 2480 ENTRANCE 1250 X 2350 BATHROOM 1700 X 3100 LAUNDARY 800 X 1250 DRESS 1700 X 1800 LOBBY 1200 X 1550 LIVING/DINING 3500 X 6000 BEDROOM 3400 X 3850 BALCONY PLANTER 1400 X 2000 1800 X 3000





TYPE 1BD-03

sq.ft. sq.m. NET AREA: 64.24 692

BALCONY AREA: 60 5.54 TOTAL UNIT AREA: 69.78 751













1 Bedroom

TYPE 1BD-03







	sq.m.	sq.ft.
NET AREA:	82.81	891
BALCONY AREA:	12 54	135

12.54 135 TOTAL UNIT AREA: 95.35 1026











1 Bedroom

TYPE 1BD-03

BALCONY 1400 X 3080 BALCONY 1400 X 2600 BEDROOM 3400 X 3850 LIVING/DINING 3600 X 5800 PLANTER 1400 X 1870 LOBBY 1200 X 1550 DRESS 1700 X 1800 LAUNDARY 800 X 1250 BATHROOM ENTRANCE 1680 X 2650 1250 X 2550 POWDER KITCHEN 1250 X 2280 2200 X 2750

VOID

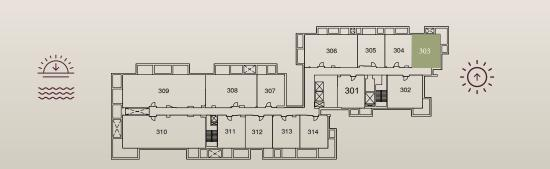


W △ E

sq.m. sq.ft.

NET AREA: 65.12 701

BALCONY AREA: 10.37 112
TOTAL UNIT AREA: 75.49 813









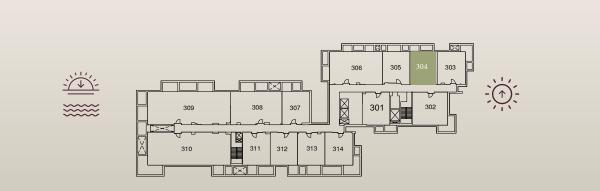


PLANTER 1400 X 3190 BALCONY 1800 X 2390 BEDROOM 3400 X 3850 LIVING/DINING 3500 X 6000 LOBBY 1200 X 1550 DRESS 1700 X 1800 800 X 1250 BATHROOM KITCHEN ENTRANCE 2100 X 2750 1250 X 2350 1680 X 2650 POWDER 1250 X 2280





1 Bedroom TYPE 1BD-03





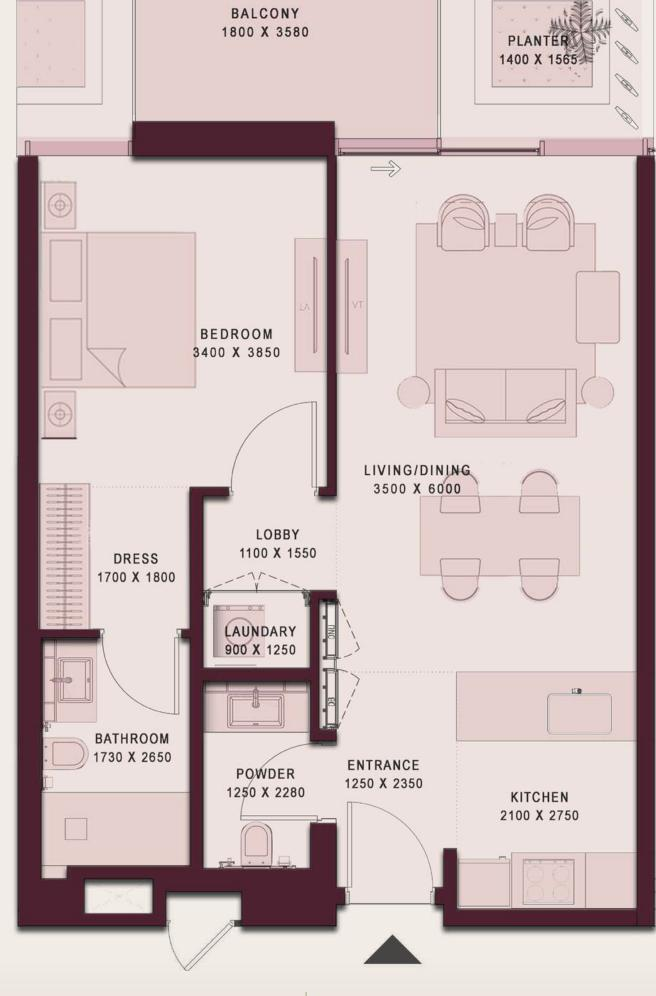






Unit No: 305 1 Bedroom

TYPE 1BD-03









	sq.m.	sq.ft.
NET AREA:	63.24	681
BALCONY AREA:	6.58	71
TOTAL UNIT AREA:	69.82	752













Signature

Unit No: 306 2 Bedroom

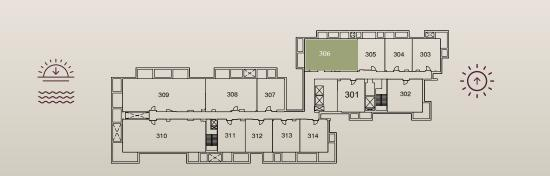
TYPE 2BD-03

sq.m. sq.ft.

 NET AREA:
 123.92
 1334

 BALCONY AREA:
 16.05
 173

TOTAL UNIT AREA: 139.97 1507





w (A)

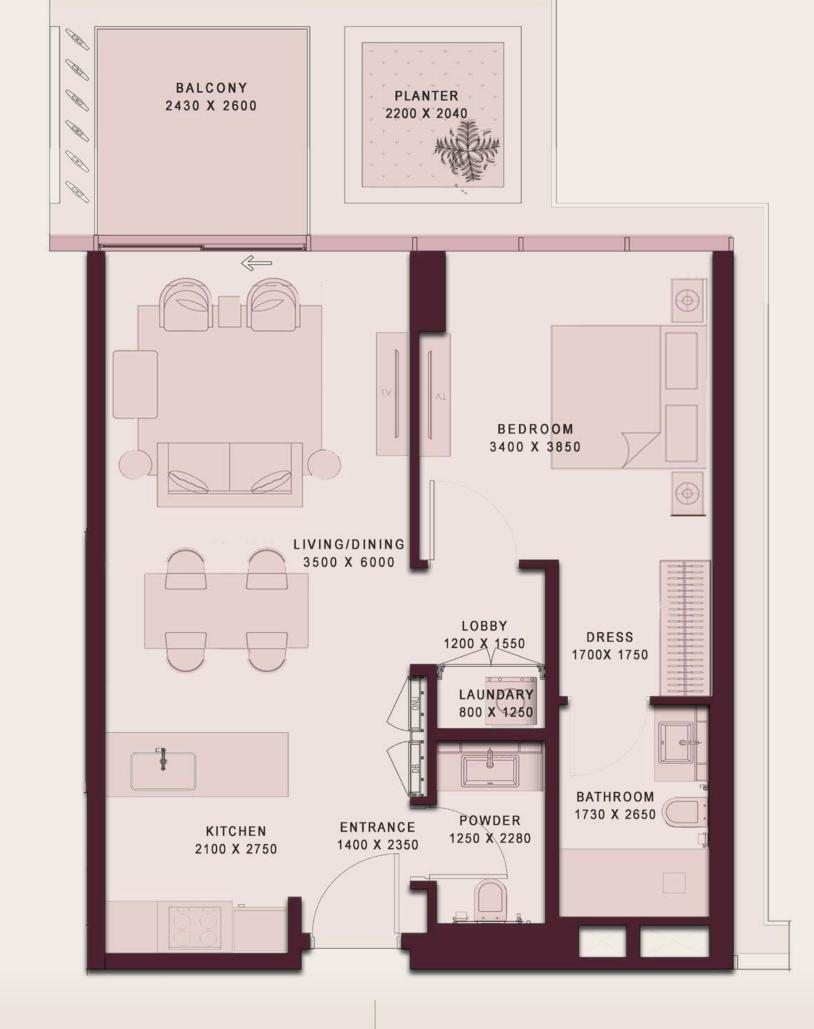






Unit No: 307 1 Bedroom

TYPE 1BD-03







sq.m. sq.ft.
63.19 680
6.67 72

752

69.86

NET AREA:

BALCONY AREA:











Signature

Unit No: 308

2 Bedroom

TYPE 2BD-03







sq.ft. sq.m.

NET AREA: 120.36 1296 BALCONY AREA: 105 9.74 TOTAL UNIT AREA: 130.10 1400









w A E

Signature

Unit No: 309

3 Bedroom

TYPE 3BD-03

sq.m.sq.ft.NET AREA:192.882076BALCONY AREA:32.08345TOTAL UNIT AREA:224.962421











w A E

Signature

Unit No: 310

3 Bedroom

TYPE 3BD-03

sq.m. sq.ft.

NET AREA: 193.51 2083

BALCONY AREA: 31.69 341

225.20

2424



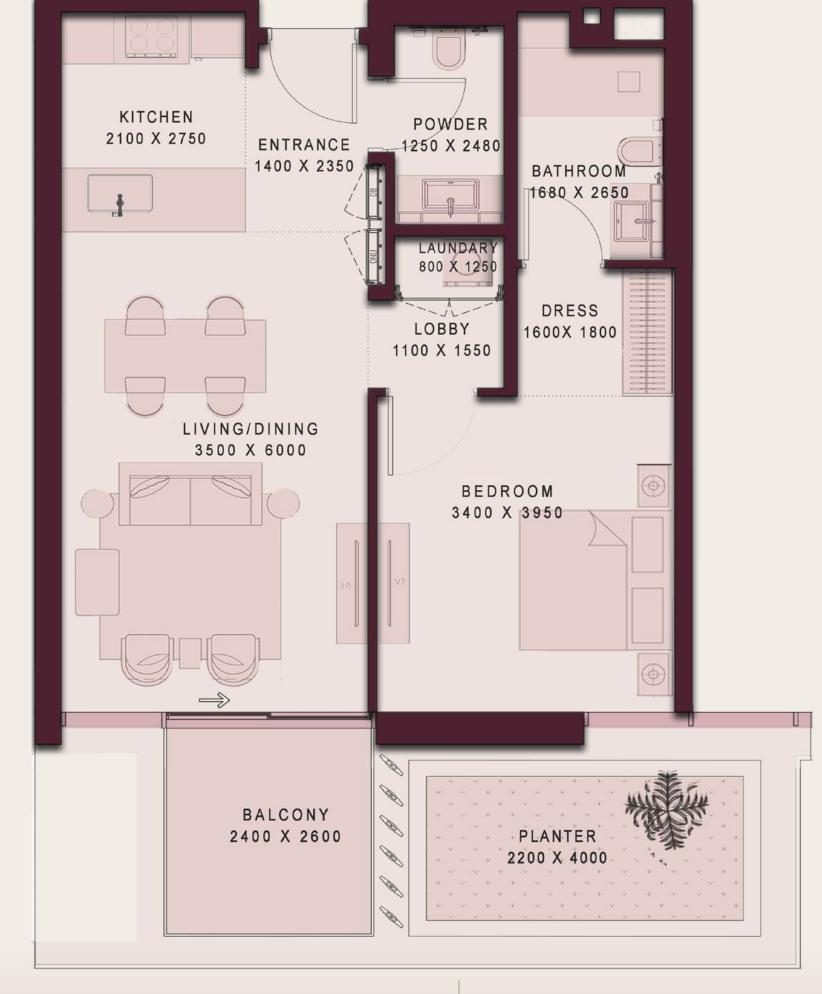






1 Bedroom

TYPE 1BD-03







sq.m. sq.ft.

 NET AREA:
 64.27
 692

 BALCONY AREA:
 6.55
 71

 TOTAL UNIT AREA:
 70.83
 762









Unit No: 312 1 Bedroom

TYPE 1BD-03







sq.m.	sq.ft.

 NET AREA:
 64.30
 692

 BALCONY AREA:
 6.51
 70

 TOTAL UNIT AREA:
 70.81
 762









Unit No: 313 1 Bedroom

TYPE 1BD-03

ENTRANCE 1250 X 2350 KITCHEN 2100 X 2750 POWDER 1250 X 2480 BATHROOM 1680 X 3100 LAUNDARY 800 X 1250 DRESS 1600 X 1800 LOBBY 1100 X 1550 LIVING/DINING 3500 X 6000 BEDROOM 3400 X 3950 BALCONY 2600 X 3590 PLANTER 1530 X 2200





sq.m. sq.ft.

 NET AREA:
 64.26
 692

 BALCONY AREA:
 9.57
 103

 TOTAL UNIT AREA:
 73.83
 795



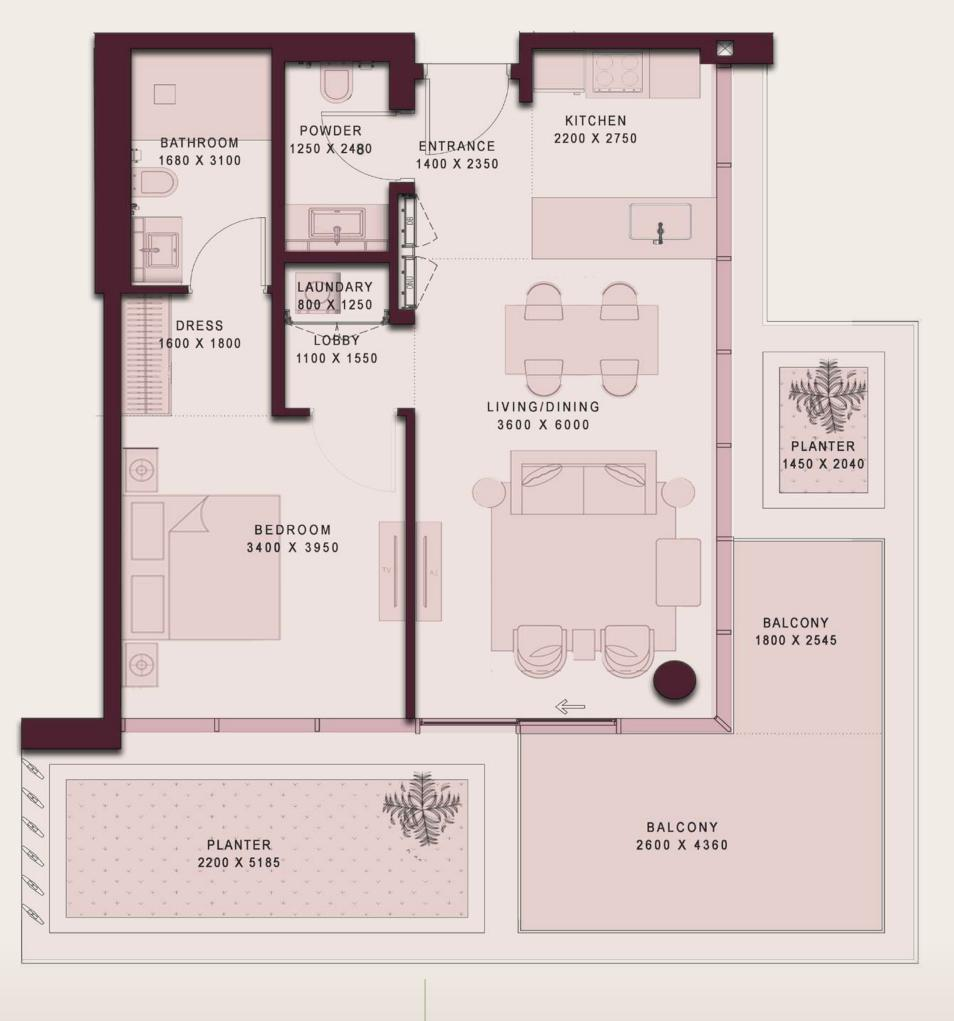






Unit No: 314 1 Bedroom

TYPE 1BD-03







sq.m. sq.ft.

 NET AREA:
 66.06
 711

 BALCONY AREA:
 16.05
 173

 TOTAL UNIT AREA:
 82.11
 884



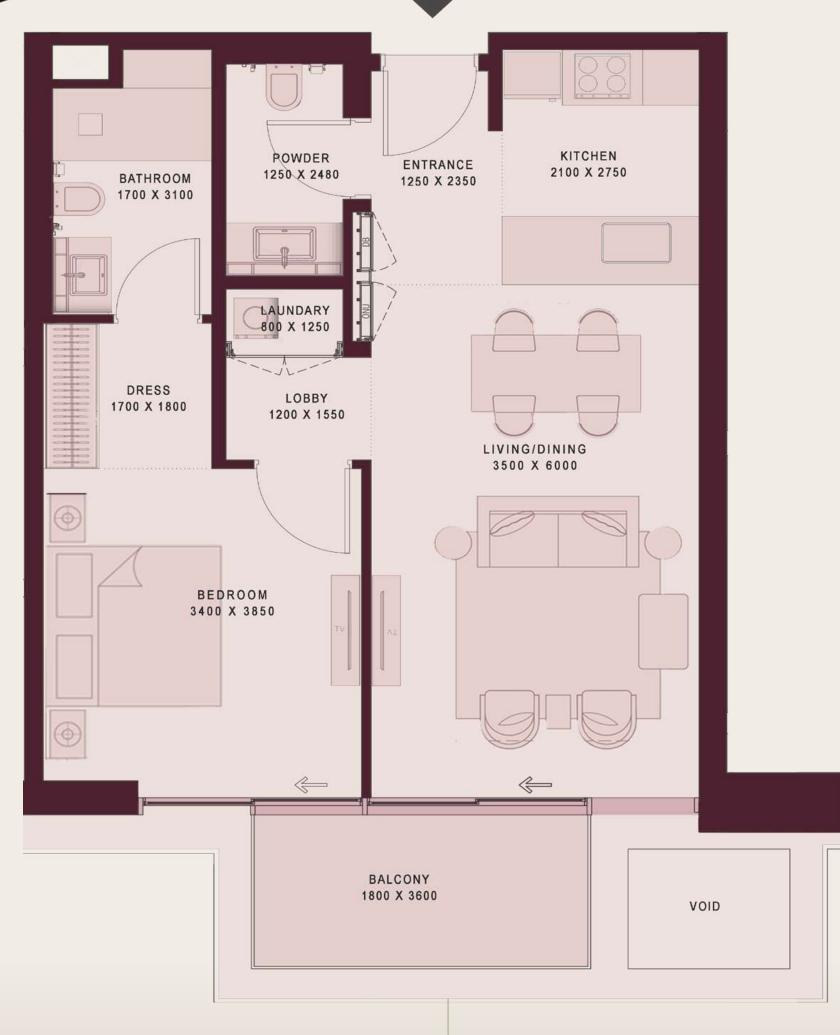








Unit No: 401
1 Bedroom
TYPE 1BD-04









4	
7	
$\propto$	<del></del>
0	
0	
_	
ш	

sq.ft.

688

75

763

sq.m.


63.89

6.98

70.87

NET AREA:

**BALCONY AREA:** 

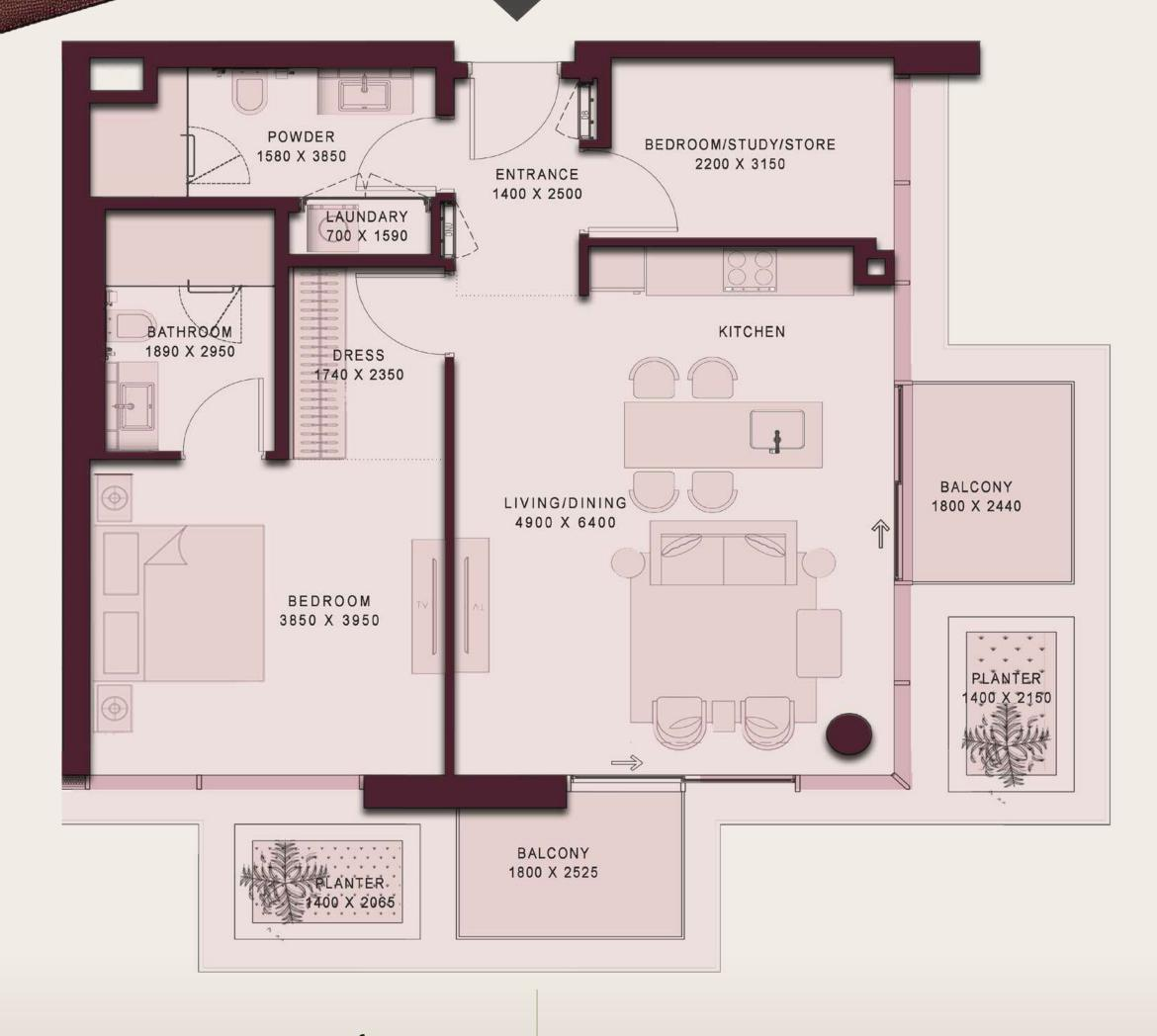






1 Bedroom

TYPE 1BD-04








	sq.m.	sq.ft.
NET AREA:	82.34	886
BALCONY AREA:	9.43	101
TOTAL UNIT AREA:	91.77	988













Unit No: 403 1 Bedroom

TYPE 1BD-04

VOID VOID BALCONY 1800 X 2475 1400 X 2200 BEDROOM 3400 X 3850 LIVING/DINING 3600 X 5800 BALCONY 1800 X 2600 LOBBY 1200 X 1550 DRESS 1700 X 1800 LAUNDARY 800 X 1250 BATHROOM 1680 X 2650 ENTRANCE PLANTER 1250 X 2550 POWDER KITCHEN 1400 X 3530 1250 X 2280 2200 X 2750





sq.ft. sq.m. NET AREA: 64.40 693 **BALCONY AREA:** 9.93 107

74.33

800





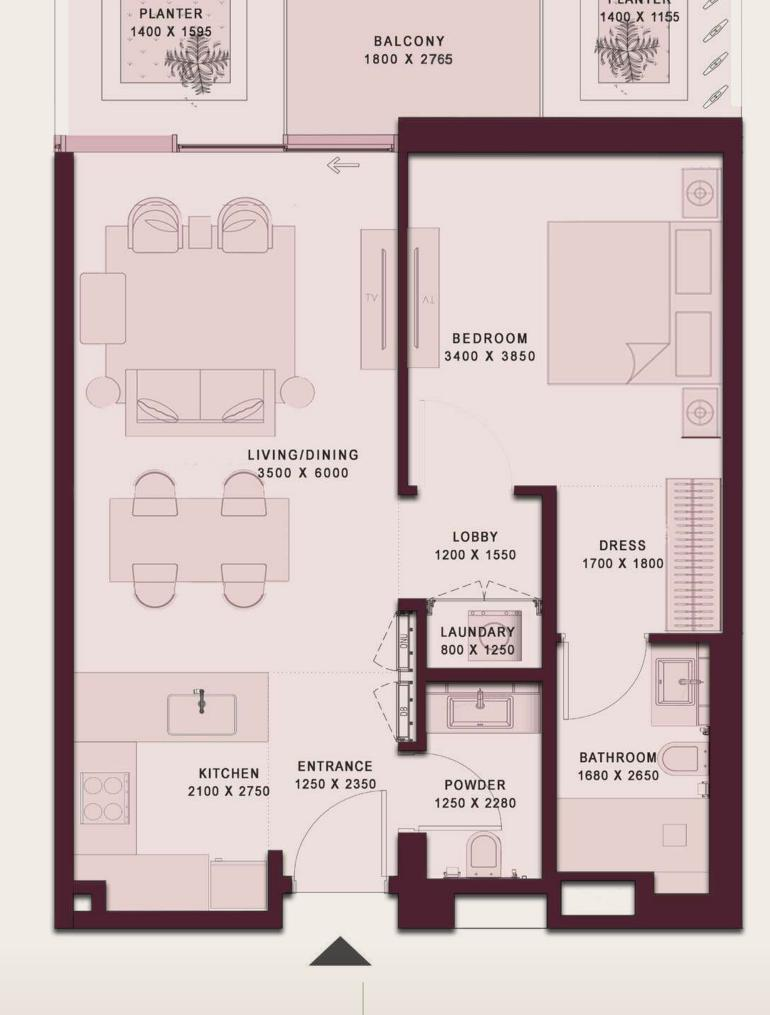






1 Bedroom

TYPE 1BD-04







sq.ft. sq.m. NET AREA: 63.51 684 **BALCONY AREA:** 5.13 55

TOTAL UNIT AREA:



PLANTER



739

68.64







Unit No: 405 1 Bedroom

TYPE 1BD-04

1400 X 1390 BALCONY 1800 X 2390 BEDROOM 3400 X 3850 LIVING/DINING 3500 X 6000 LOBBY 1100 X 1550 DRESS 1700 X 1800 LAUNDARY 900 X 1250 BATHROOM 1730 X 2650 POWDER 1250 X 2180 1250 X 2350 KITCHEN 2100 X 2750





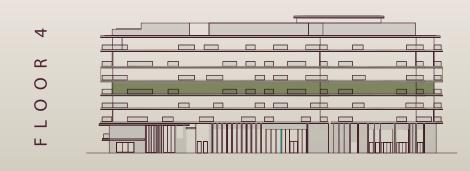
sq.m. sq.ft.

 NET AREA:
 63.19
 680

 BALCONY AREA:
 4.64
 50

 TOTAL UNIT AREA:
 67.83
 730









Signature

Unit No: 406 2 Bedroom

TYPE 2BD-04

sq.m.sq.ft.NET AREA:124.261338BALCONY AREA:19.10206TOTAL UNIT AREA:143.361543







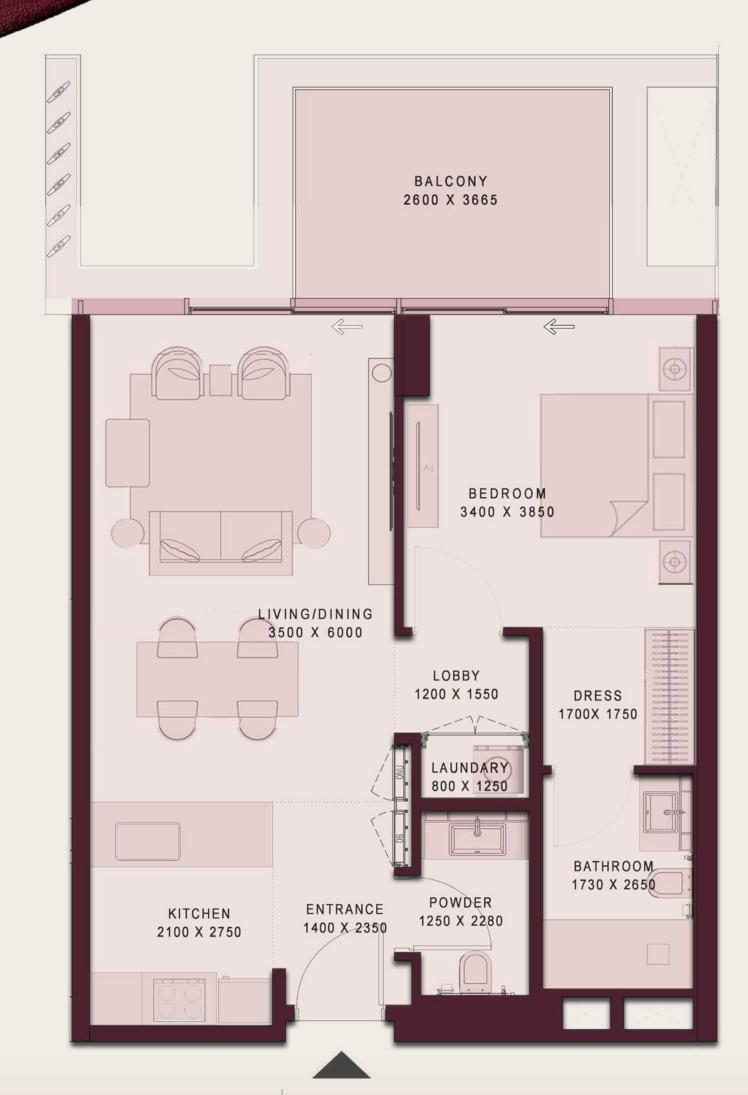




1 Bedroom

TYPE 1BD-04

sq.m.sq.ft.NET AREA:62.85677BALCONY AREA:10.02108TOTAL UNIT AREA:72.88784















Unit No: 408

2 Bedroom

TYPE 2BD-04







sq.m. sq.ft.

 NET AREA:
 120.04
 1292

 BALCONY AREA:
 10.01
 108

 TOTAL UNIT AREA:
 130.04
 1400











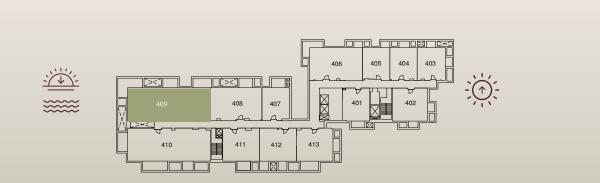


Unit No: 409

3 Bedroom

TYPE 3BD-04

	sq.m.	sq.ft.
NET AREA:	192.87	2076
BALCONY AREA:	47.68	513
TOTAL UNIT AREA:	240.55	2589





₩ Ø E







Unit No: 410

3 Bedroom

TYPE 3BD-04

	sq.m.	sq.ft.
NET AREA:	192.86	2076
BALCONY AREA:	39.18	422
TOTAL UNIT AREA:	232.03	2498





₩ (Δ) E





Unit No: 411

1 Bedroom

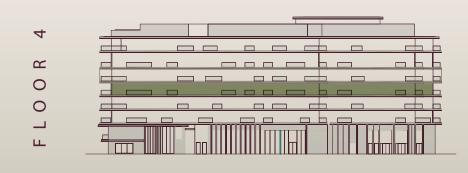






	sq.m.	sq.ft.
NET AREA:	86.26	928
BALCONY AREA:	9.45	102
TOTAL UNIT AREA:	95.71	1030

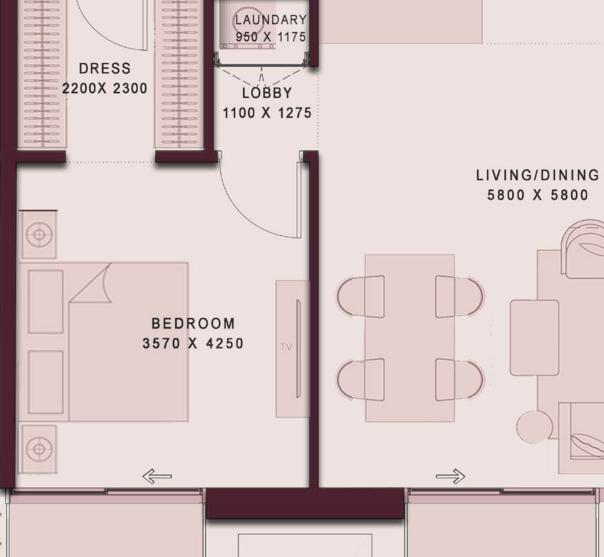












VOID

KITCHEN 2600 X 2950

BATHROOM 2000 X 2850

BALCONY

2600 X 2400

1069





Signature

Unit No: 412

1 Bedroom

TYPE 1BD-04

	sq.m.	sq.it.
IET AREA:	86.33	929
ALCONY AREA:	12.95	139

99.28

TOTAL UNIT AREA:



POWDER

1650 X 1900

STUDY

2050 X 2600

PLANTER

2775 X 2200

1750 X 2550

BALCONY

2600 X 2360









Unit No: 413 TYPE 1BD-04





1 Bedroom

	sq.m.	sq.ft.
NET AREA:	85.32	918
BALCONY AREA:	19.42	209
TOTAL UNIT AREA:	104.74	1127



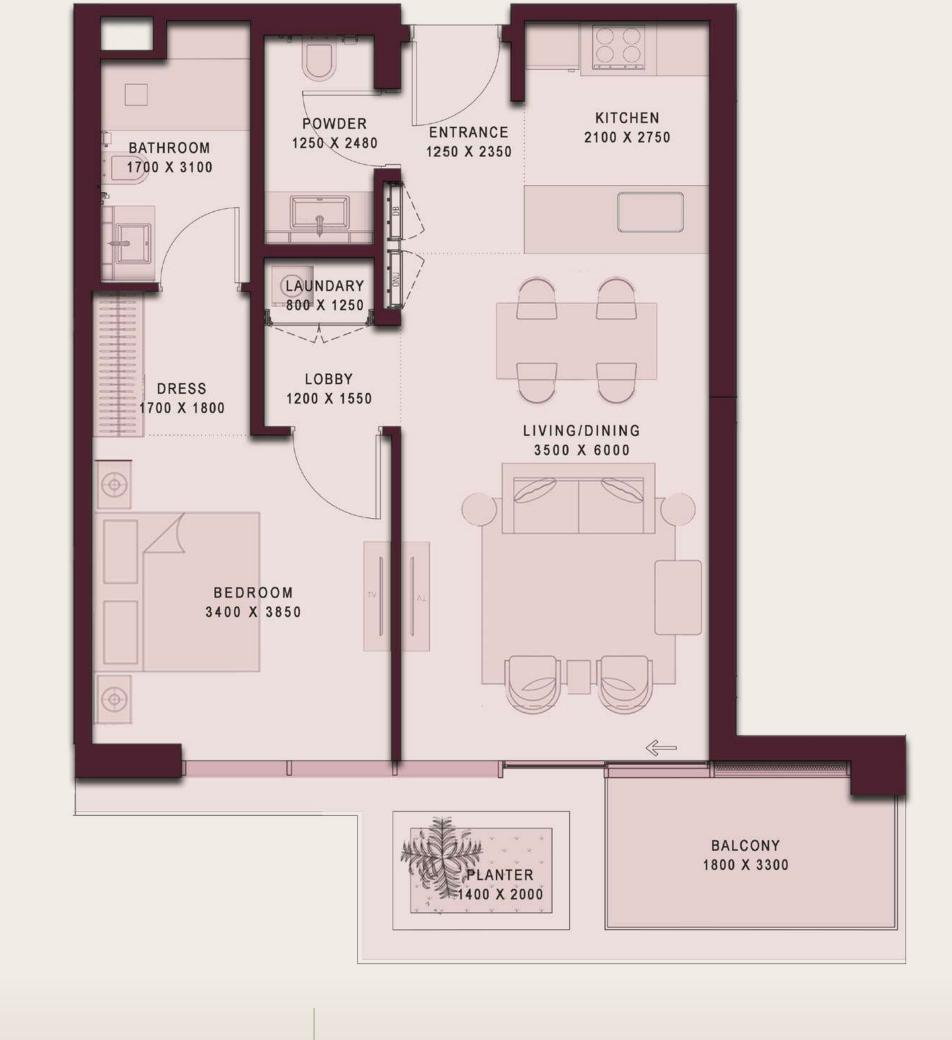








Unit No: 501
1 Bedroom
TYPE 1BD-05







	sq.m.	sq.ft.
NET AREA:	64.22	691
BALCONY AREA:	6.59	71
TOTAL UNIT AREA:	70.81	762



2	
$\simeq$	<u>d —                                   </u>
$\sim$	
0	
0	
_	
ш	

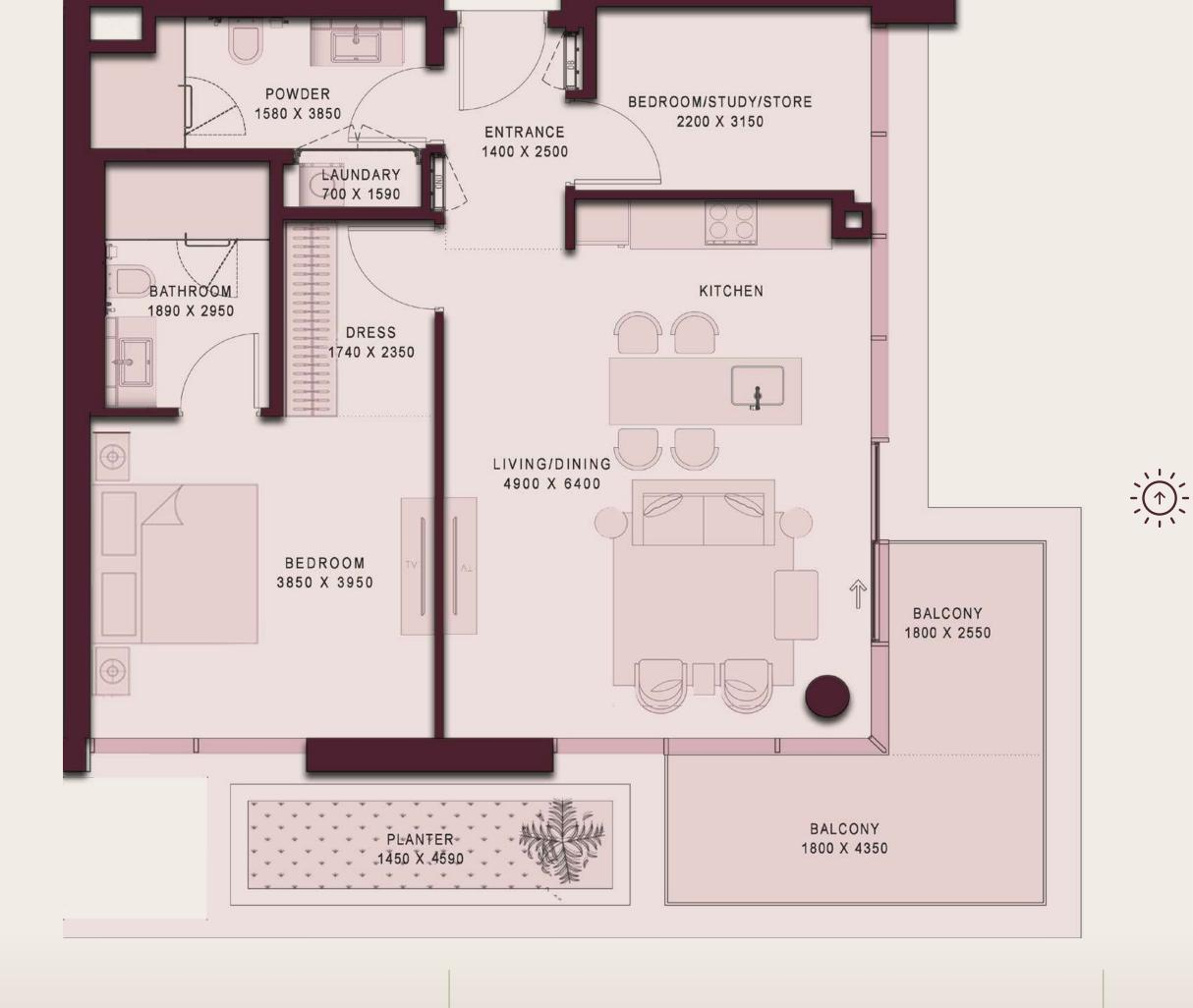






Unit No: 502

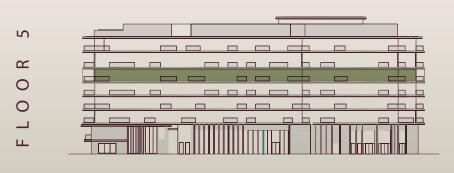
1 Bedroom





	sq.m.	sq.ft.
NET AREA:	82.70	890
BALCONY AREA:	12.55	135
TOTAL UNIT AREA:	95.25	1025







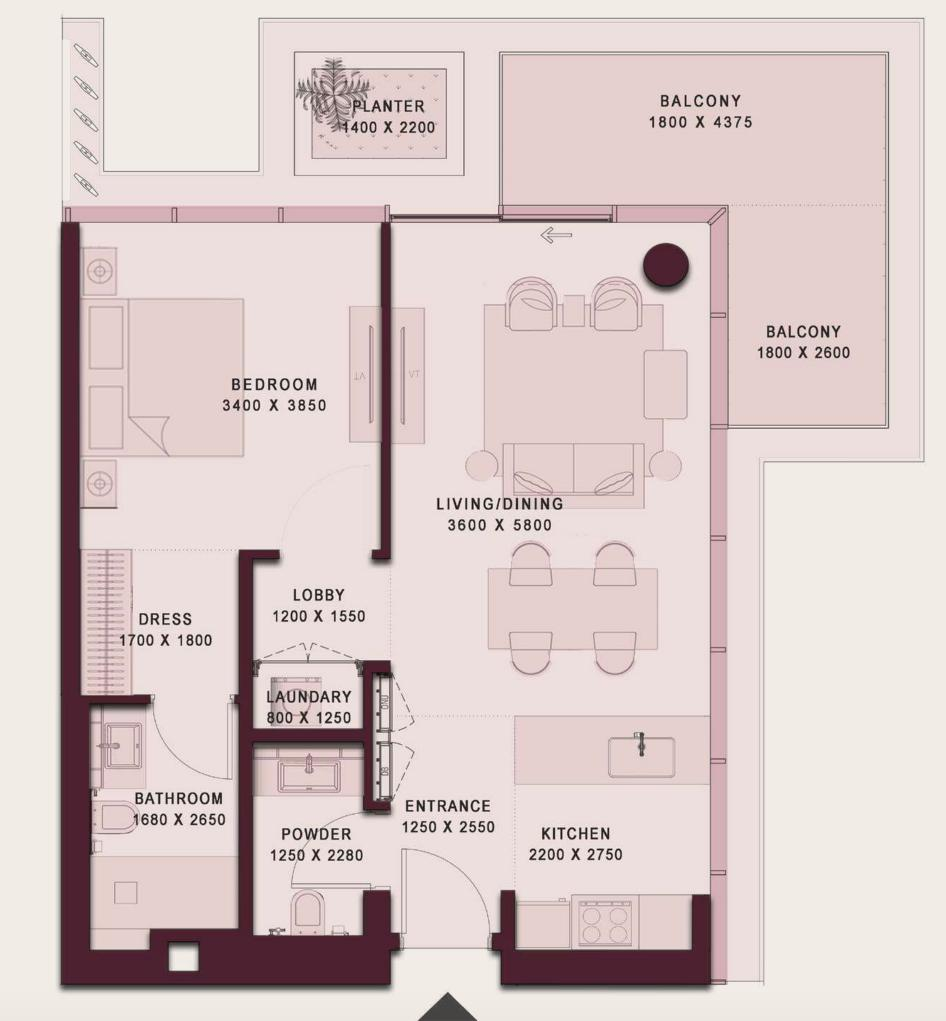




Unit No: 503 1 Bedroom

TYPE 1BD-05

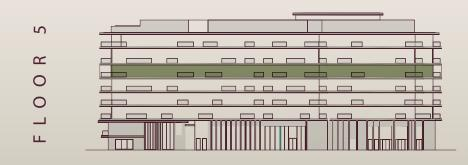
sq.m.sq.ft.NET AREA:65.12701BALCONY AREA:12.68136TOTAL UNIT AREA:77.80837

















Unit No: 504 1 Bedroom

TYPE 1BD-05

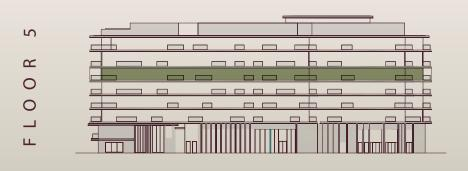
BALCONY 1800 X 2425 BEDROOM 3400 X 3850 LIVING/DINING 3500 X 6000 LOBBY 1200 X 1550 DRESS 1700 X 1800 LAUNDARY 800 X 1250 BATHROOM 1680 X 2650 KITCHEN 2100 X 2750 POWDER 1250 X 2280





	sq.m.	sq.ft.
NET AREA:	63.50	684
BALCONY AREA:	4.64	50
TOTAL UNIT AREA:	68 14	733



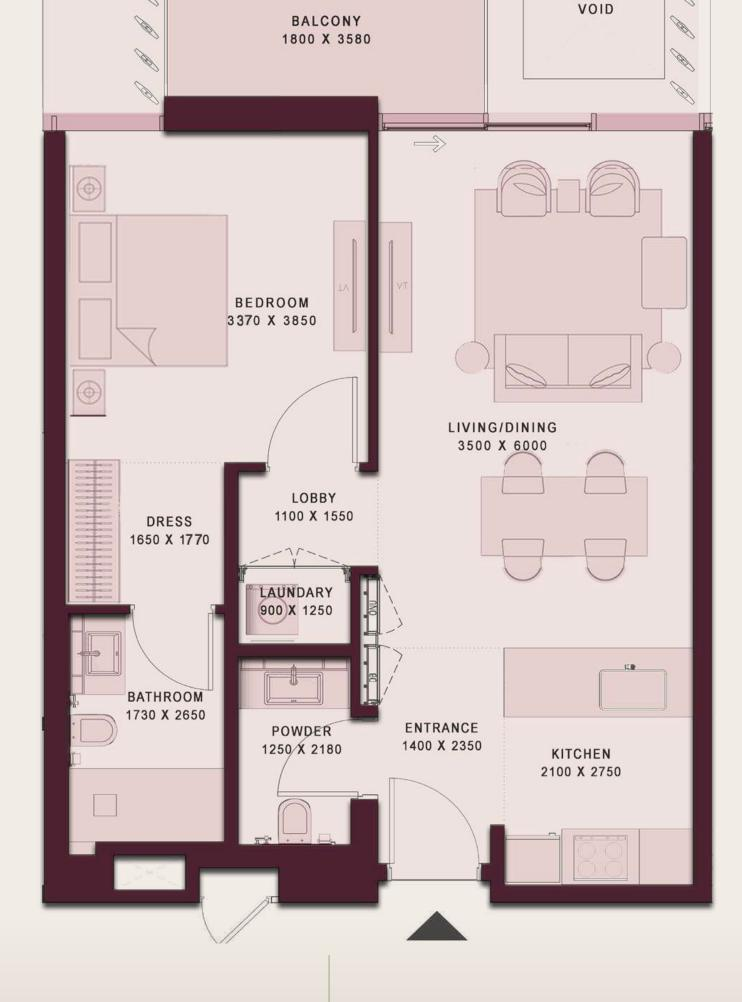








Unit No: 505 1 Bedroom







	sq.m.	sq.ft.
NET AREA:	63.19	680
BALCONY AREA:	6.56	71
TOTAL UNIT AREA:	69.75	751



2	
	<del></del>
$\simeq$	
0	
0	
_	
ш	





PLANTER 1400 X 2185

> BALCONY 1800 X 5270



w 🖒 E



Unit No: 506 2 Bedroom

TYPE 2BD-05

	sq.m.	sq.ft.
NET AREA:	124.24	1337
BALCONY AREA:	15.98	172
TOTAL UNIT AREA:	140.22	1509



MASTER BEDROOM

3500 X 4500

MASTER BATHROOM 1960 X 3150

> MAID'S BATH 1800 X 2000

DRESSING 1700 X 3250

MAID ROOM 1900 X 2950

BALCONY 1800 X 3390

BEDROOM

3500 X 4000

LAUNDRY 1330 X 1800

BATHROOM 1850 X 2530

POWDER ROOM | 1450 X 1850 DRESSING 1700 X 1950



LIVING & DINING 5000 X 6000

ENTRANCE

1600 X 2450

KITCHEN 2600 X 3400







Unit No: 507

1 Bedroom

TYPE 1BD-05

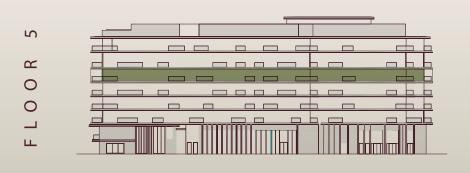
PLANTER 2025 X 2200 BALCONY 2465 X 2600 BEDROOM 3400 X 3850 LIVING/DINING 3500 X 6000 LOBBY 1200 X 1550 DRESS 1700X 1770 LAUNDARY 800 X 1250 BATHROOM 1730 X 2650 POWDER 1250 X 2280 ENTRANCE 1400 X 2350 KITCHEN 2100 X 2750





	sq.m.	sq.ft.
NET AREA:	63.16	680
BALCONY AREA:	6.67	72
TOTAL UNIT AREA:	69.83	752







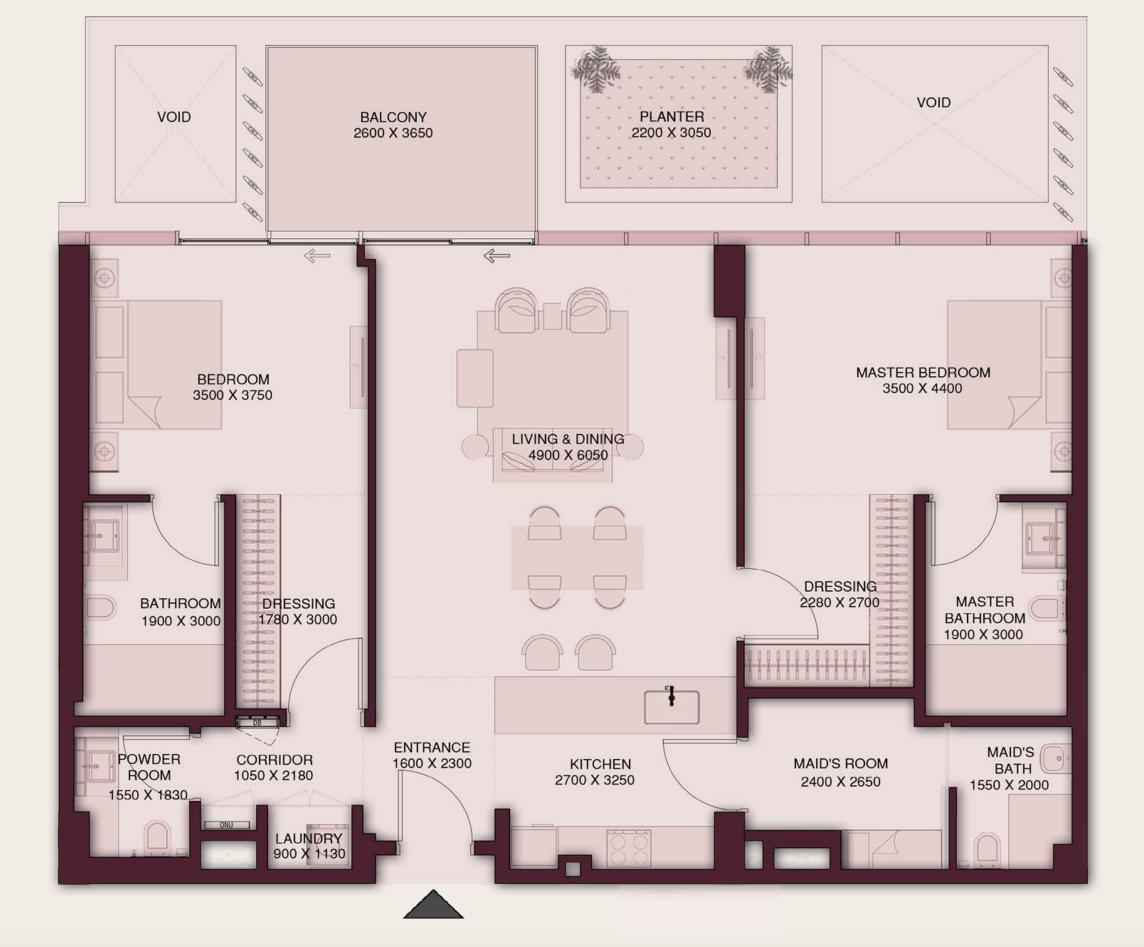






Unit No: 508 2 Bedroom

TYPE 2BD-05







	sq.m.	sq.ft.
NET AREA:	120.02	1292
BALCONY AREA:	9.86	106
TOTAL UNIT AREA:	129.88	1398









Signature

Unit No: 509

3 Bedroom

TYPE 3BD-05

	sq.m.	sq.ft.
NET AREA:	192.89	2076
BALCONY AREA:	35.48	382
TOTAL UNIT AREA:	228.37	2458











Signature

Unit No: 510

3 Bedroom

TYPE 3BD-05

	sq.m.	sq.ft.
NET AREA:	193.51	2083
BALCONY AREA:	35.28	380
TOTAL UNIT AREA:	228.79	2463



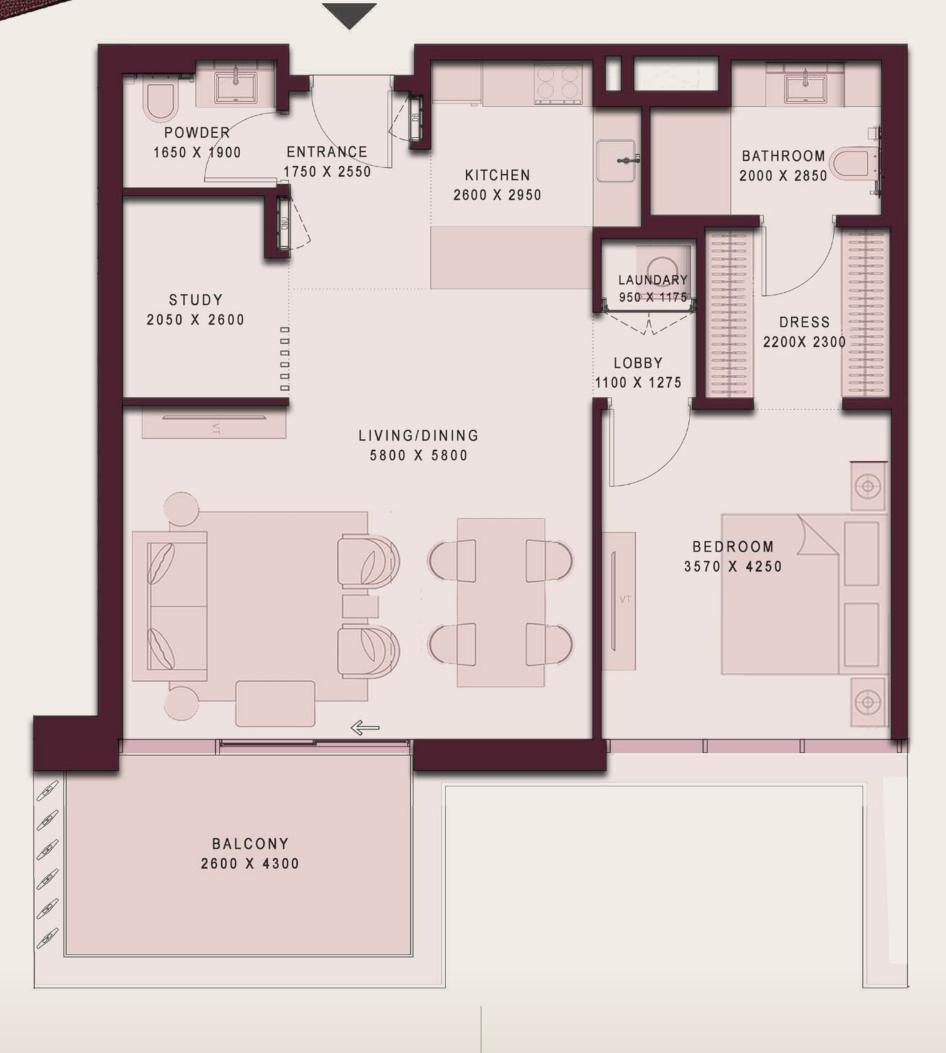








Unit No: 511
1 Bedroom







	sq.m.	sq.ft.
NET AREA:	86.26	928
BALCONY AREA:	11.44	123
TOTAL UNIT AREA:	97.70	1052









Unit No: 512 1 Bedroom

TYPE 1BD-05

POWDER BATHROOM KITCHEN 1650 X 1900 2000 X 2850 2600 X 2950 ENTRANCE 1750 X 2550 LAUNDARY 950 X 1175 STUDY DRESS 2050 X 2600 2200X 2300 LOBBY 1100 X 1275 LIVING/DINING 5800 X 5800 BEDROOM 3570 X 4250 BALCONY PLANTER VOID BALCONY 2600 X 3600 1500 X 2200 2600 X 2470





	sq.m.	sq.ft.
NET AREA:	86.33	929
BALCONY AREA:	16.13	174
TOTAL UNIT AREA:	102.46	1103



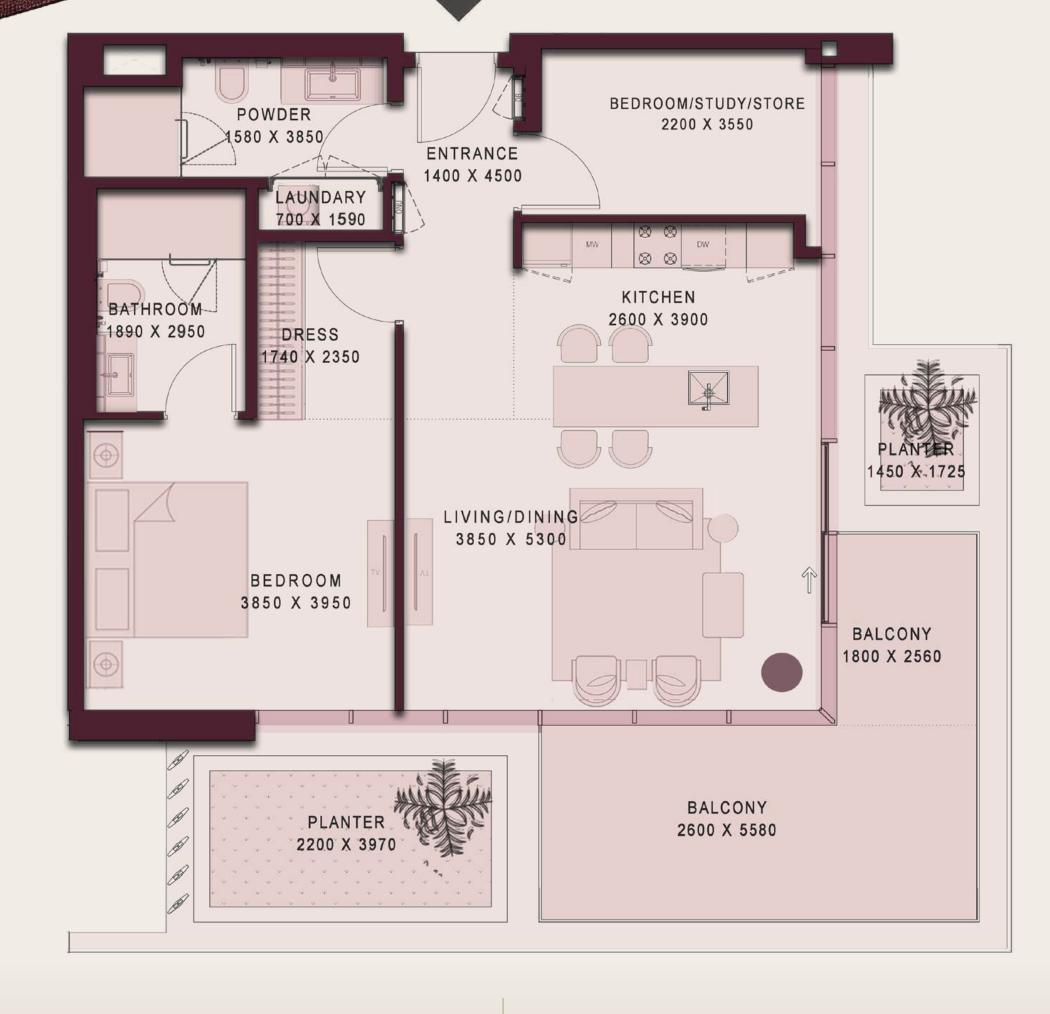
2	
	<del></del>
$\simeq$	<del></del>
0	
0	
_	
ш	







Unit No: 513 1 Bedroom

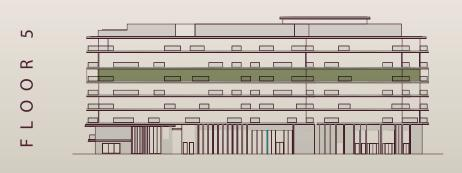







	sq.m.	sq.ft.
NET AREA:	85.66	922
BALCONY AREA:	19.18	206
TOTAL UNIT AREA:	104.84	1128





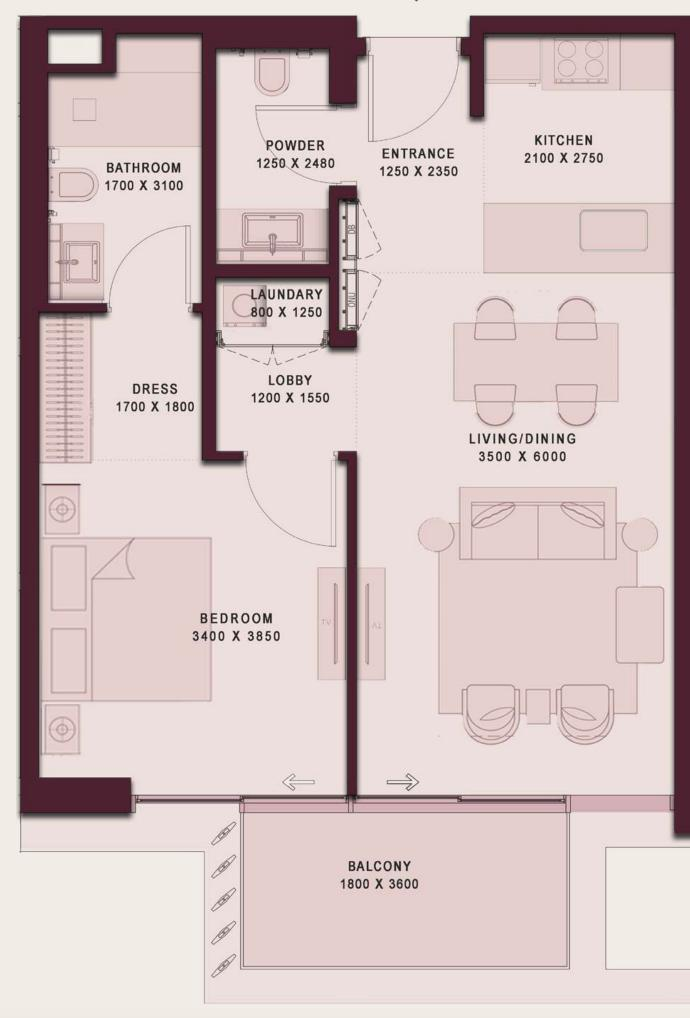









Unit No: 601 1 Bedroom TYPE 1BD-06








w A E

sq.ft. sq.m. NET AREA: 63.89 688 BALCONY AREA: 6.98 75 TOTAL UNIT AREA: 70.8859 763











Unit No: 602

1 Bedroom

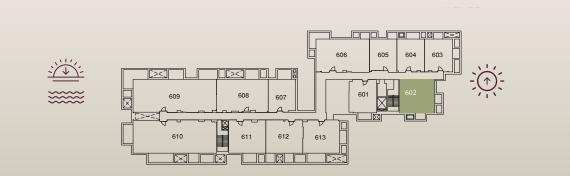
TYPE 1BD-06





w A

	sq.m.	sq.ft.
NET AREA:	82.45	888
BALCONY AREA:	9.43	101
TOTAL UNIT AREA:	91.88	989











Unit No: 603

1 Bedroom

TYPE 1BD-06

 sq.m.
 sq.ft.

 NET AREA:
 64.43
 693

 BALCONY AREA:
 9.93
 107

 TOTAL UNIT AREA:
 74.35
 800













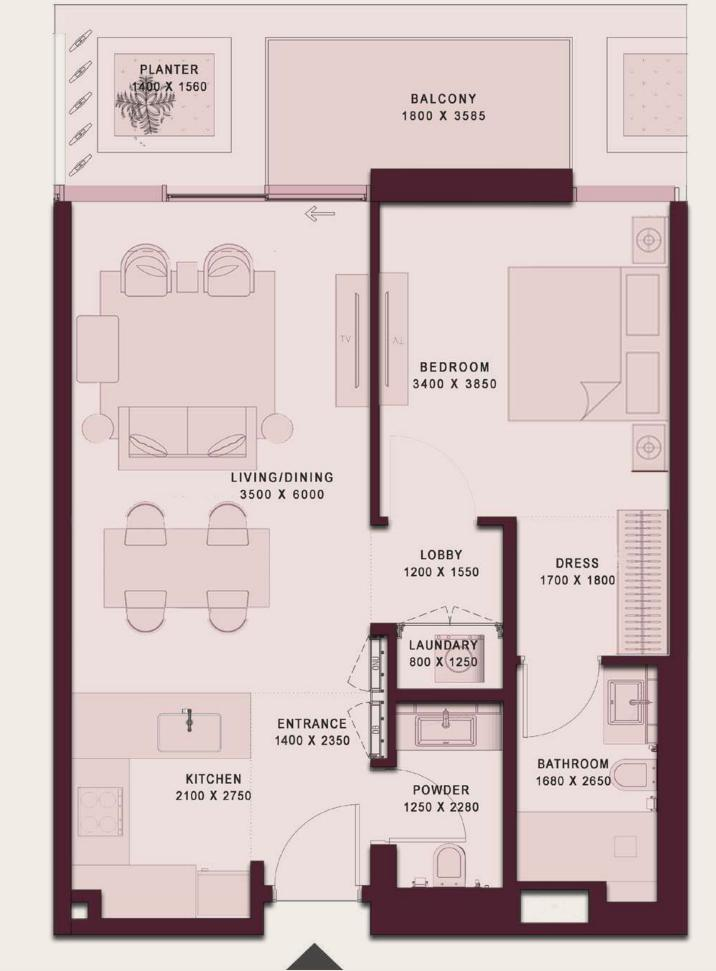




Unit No: 604 1 Bedroom

TYPE 1BD-06

sq.ft. sq.m. NET AREA: 63.52 684 BALCONY AREA: 6.55 70 TOTAL UNIT AREA: 70.06 754









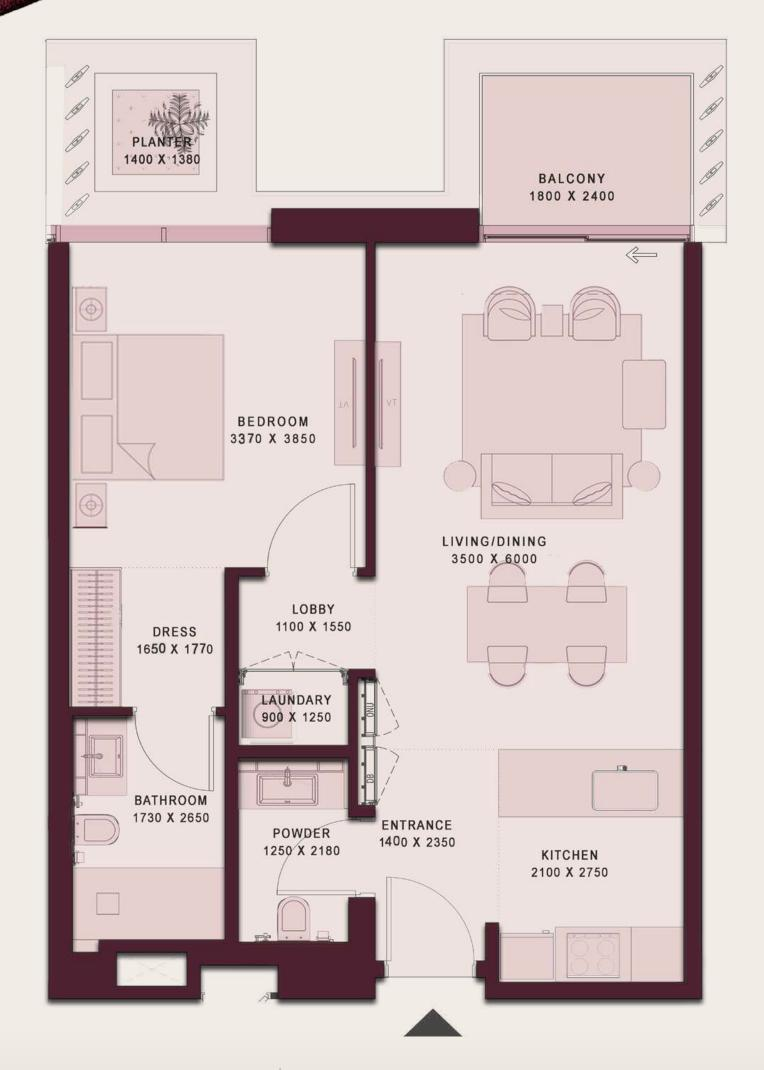








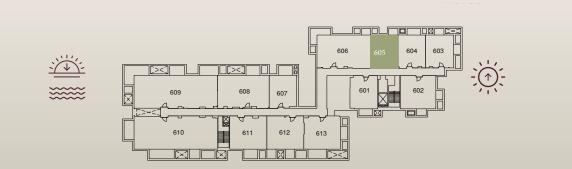
Unit No: 605 1 Bedroom







	sq.m.	sq.ft.
NET AREA:	63.15	680
BALCONY AREA:	4.64	50
TOTAL UNIT AREA:	67.79	730












Unit No: 606 2 Bedroom

TYPE 2BD-06

sq.m.sq.ft.NET AREA:124.261338BALCONY AREA:19.11206TOTAL UNIT AREA:143.371543





w A E







Unit No: 607 1 Bedroom

BALCONY 3680 X 2600 BEDROOM 3400 X 3850 LIVING/DINING 3500 X 6000 LOBBY 1200 X 1550 DRESS 1700X 1770 LAUNDARY 800 X 1250 BATHROOM 1730 X 2650 POWDER 1250 X 2280 ENTRANCE 1400 X 2350 KITCHEN 2100 X 2750





	sq.m.	sq.ft.
NET AREA:	62.86	677
BALCONY AREA:	10.02	108
TOTAL UNIT AREA:	72.88	784









Unit No: 608 2 Bedroom

TYPE 2BD-06







sq.m.sq.ft.NET AREA:120.401296BALCONY AREA:9.66104TOTAL UNIT AREA:130.061400













Unit No: 609

3 Bedroom

TYPE 3BD-06

	sq.m.	sq.ft.
NET AREA:	192.89	2076
BALCONY AREA:	47.69	513
TOTAL UNIT AREA:	240.58	2590





w A E







Unit No: 610

3 Bedroom

TYPE 3BD-06

	sq.m.	sq.ft.
NET AREA:	194.07	2089
BALCONY AREA:	38.98	420
TOTAL UNIT AREA:	233.05	2509





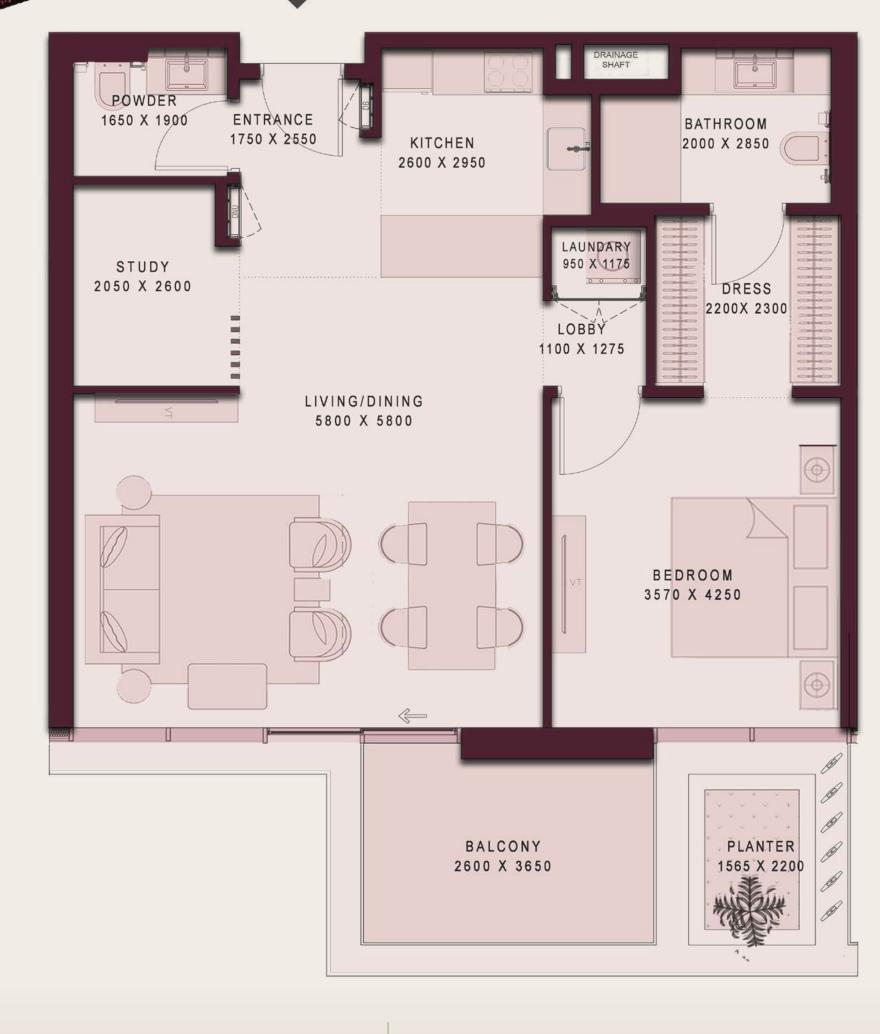
₩ 🖒 E













Signature

Unit No: 611 1 Bedroom

	sq.m.	sq.ft.
NET AREA:	86.26	929
BALCONY AREA:	9.43	102
TOTAL UNIT AREA:	95.69	1030

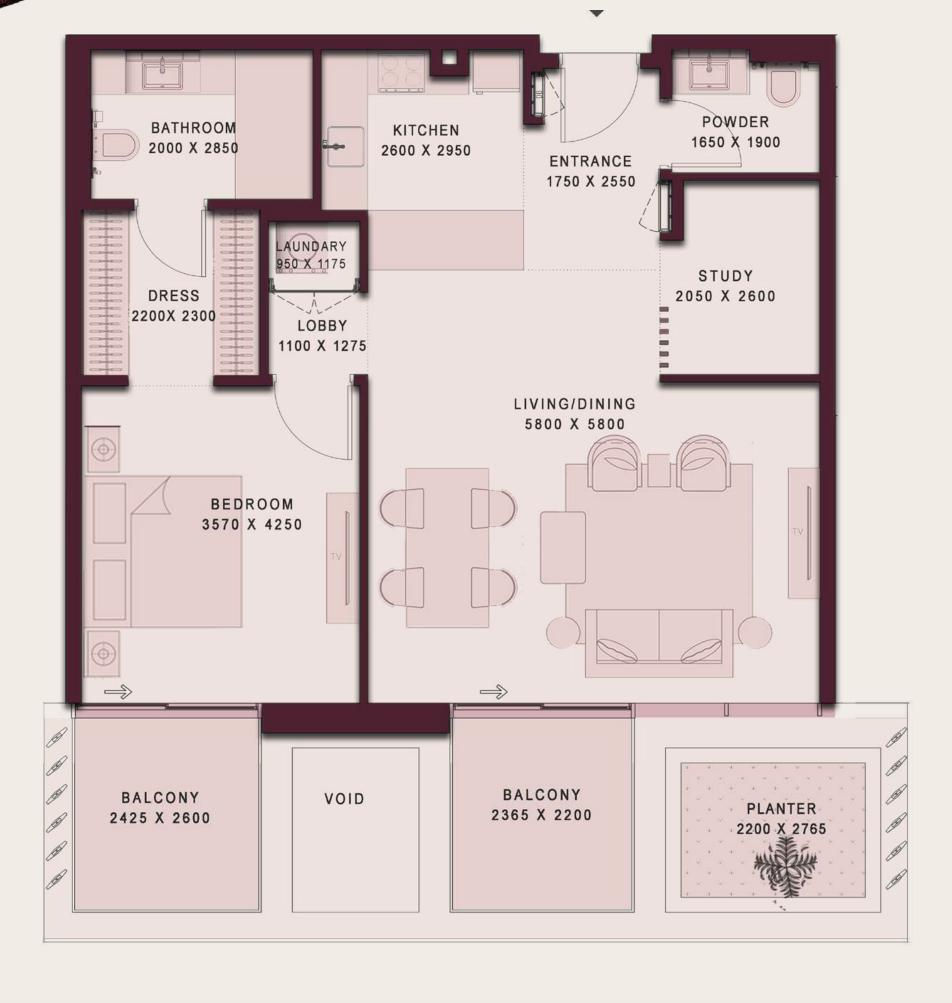












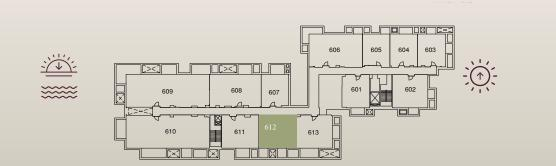


Signature

Unit No: 612

1 Bedroom

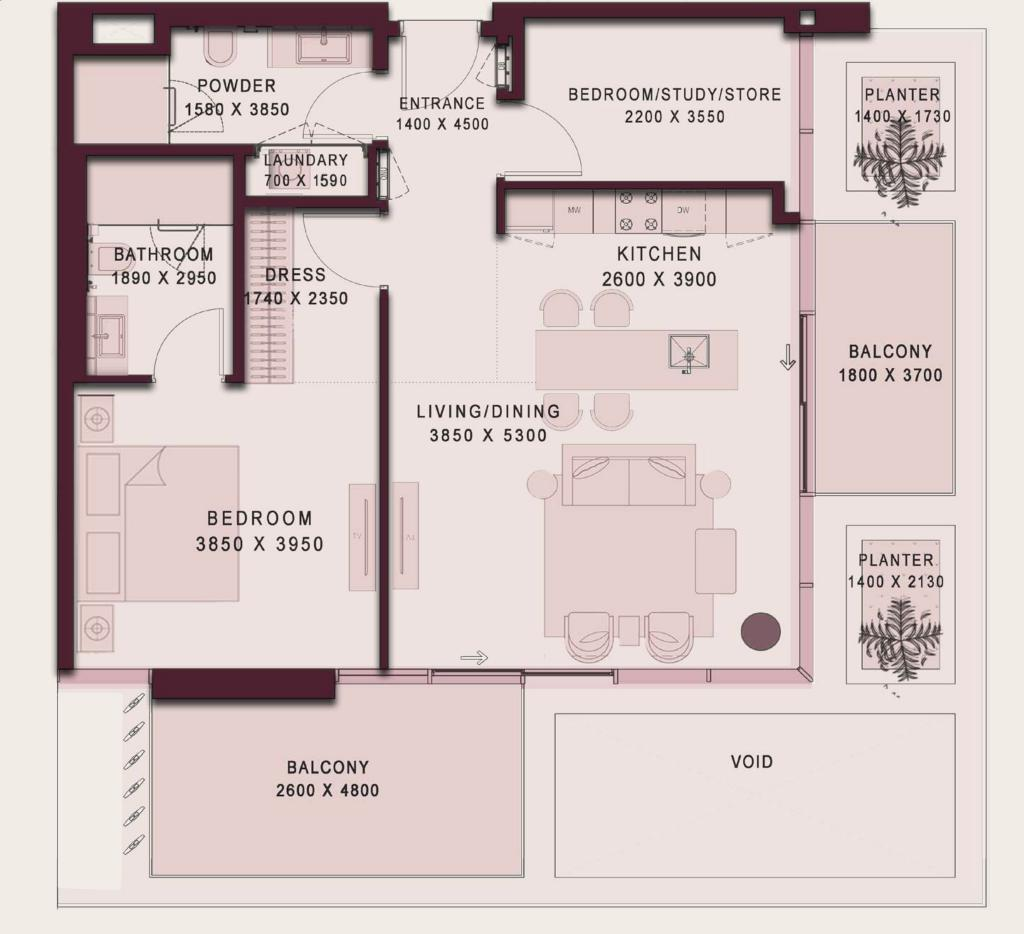
	sq.m.	sq.ft.
NET AREA:	86.36	930
BALCONY AREA:	12.94	139
TOTAL UNIT AREA:	99.30	1069













Signature

Unit No: 613 1 Bedroom

	sq.m.	sq.ft.
NET AREA:	85.32	918
BALCONY AREA:	19.40	209
TOTAL UNIT AREA:	104.72	1127

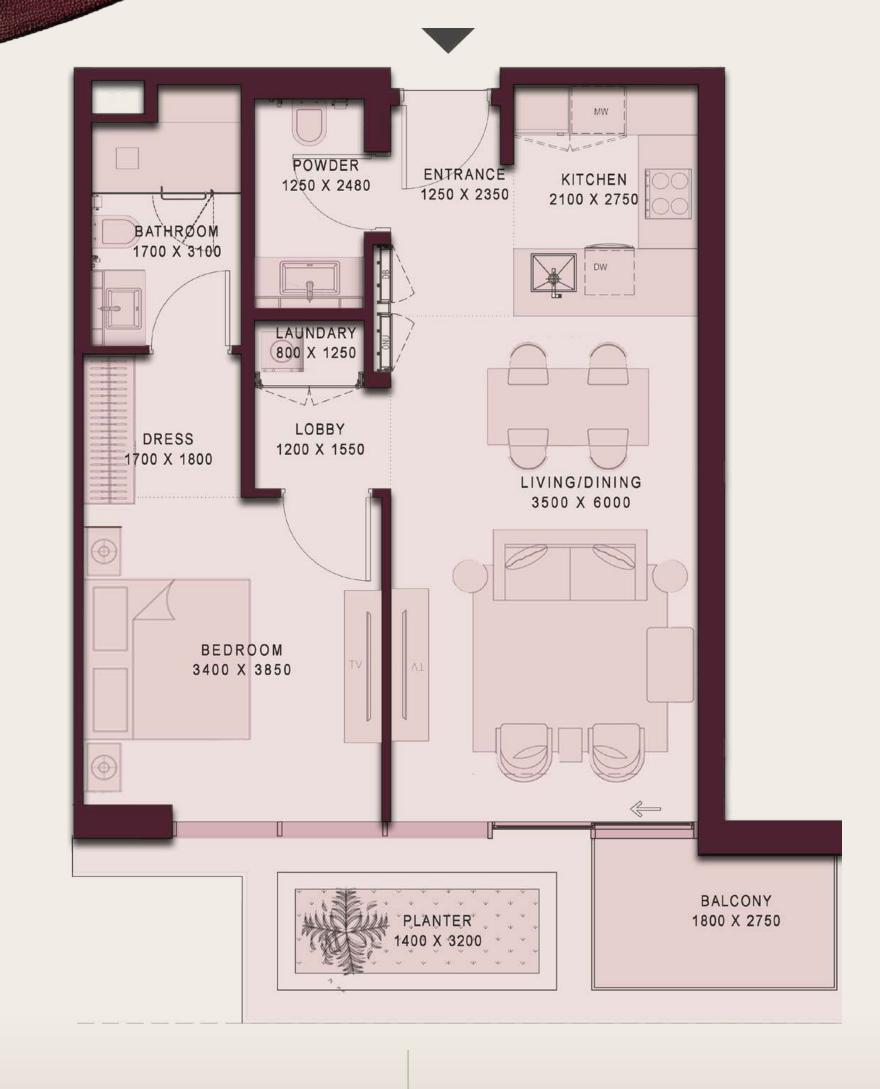








Unit No: 701
1 Bedroom
TYPE 1BD-07







sq.m. sq.ft. 64.25 692

 NET AREA:
 64.25
 692

 BALCONY AREA:
 5.12
 55


 TOTAL UNIT AREA:
 69.37
 747















W A E

Signature

Unit No: 702

1 Bedroom

	sq.m.	sq.ft.
NET AREA:	82.70	890
BALCONY AREA:	12.55	135
TOTAL UNIT AREA:	95.25	1025



_	
$\simeq$	<del></del>
0	
0	
_	
ட	<del></del>









Unit No: 703

2 Bedroom

TYPE 2BD-07

	sq.m.	sq.ft.
NET AREA:	129.24	1391
BALCONY AREA:	17.17	185
OTAL UNIT AREA:	146.41	1576





w A E









Unit No: 704 2 Bedroom

TYPE 2BD-07

	sq.m.	sq.ft.
NET AREA:	123.93	1334
BALCONY AREA:	18.59	200
TOTAL UNIT AREA:	142.52	1534





w A E











Unit No: 706

2 Bedroom

TYPE 2BD-07

sq.m.	sq.ft.
120.76	1300
16.78	181
137.54	1480
	120.76 16.78











Unit No: 707

2 Bedroom

TYPE 2BD-07

	sq.m.	sq.ft.
NET AREA:	131.12	1411
BALCONY AREA:	28.83	310
TOTAL UNIT AREA:	159.95	1722





w A E

